NORELL

Imagination • Innovation • Results
In Science & in Business™



Phone: +44 (0) 1525 382277 • E-mail: sales@gpescientific.co.uk • Website: gpescientific.co.uk

IN THE PAST 55 YEARS

...with help from Norell you have made new discoveries through cutting edge research creating a new world of possibilities with life-changing breakthroughs.

Here's to another 55 years with Norell by your side.

Table of Contents

Secure Series NMR Tubes	
Secure Series TM /NorLoc TM II	4
Secure 55 Series TM 5mm	
Secure 33 Series TM 5mm & 3mm	
Select Series NMR Tubes	
10mm Select Series TM	8
5mm Select Series TM	
3mm & 4mm Select Series™	
5mm & 3mm NMR Sample Tubes for Ceramic Turbines	
Standard Series NMR Tubes	
5mm Standard Series TM	12 13
10mm Standard Series TM	
Standard Series TM Anatomy Diagram	
Sidiladia Series Analomy Diagram	13
Special Purpose Tubes	
Sample Vault TM NMR Tubes & Caps	16, 17, 18, 19
Closures for Open Port Caps	
Sample Vault™ NMR Sample Tube Rack	
Quartz NMR Tubes	
Quartz EPR Tubes	
Valved NMR Tubes	
Valved NMR Tubes for Intermediate Pressure	
Valved NMR Tubes for High Pressure	
Screw-Cap NMR Tubes	
Screw Cap NMR Tube Caps	
Bruker Microbore Tubes	33
High-Throughput NMR Tubes	
Amberized NMR Tubes	
Constricted NMR Tubes	34
Heavy/Medium Wall NMR Tubes	35
Bruker Match™ NMR Tubes & Tube Caps	36
Tapered Fluoropolymer Caps for Bruker Match $^{\text{TM}}$	
Fluoropolymer Tubing	
Thin-Wall Transparent Fluoropolymer FEP Tubing	38
Fluoropolymer PTFE Tubing	39
Fluoropolymer PVDF Tubing	40, 41
Fluoropolymer FEP Tubing	
Fluoropolymer PFA	

Accessories

pH Electrodes & Cables for NMR Tubes	.46
Pasteur Pipettes	47
Optimizer Inserts TM for 5mm Turbines48,	49
Toroids	.50
Spinner Brushes	.50
Fluoropolymer NMR Tube Liners	51
Fluoropolymer Liner Tube Kits	51
3mm & 5mm NMR Tube Brush	.52
5mm NMR Tube Carriers	.52
Fluoropolymer NMR Tube Caps	.52
72 Position NMR Tube Rack	.53
NMR Tube Cleaner, 5 Position	.53
Tube Washing Unit	.53
NorLoc™ II 5mm & 3mm Caps4, 54, 55, 56,	57
Economy NMR Tube Caps	.58
PTFE Syringe Tubing	.59
Cuvettes	.60
Fluoropolymer Column Packing	.60
Coaxial Inserts for NMR Tubes	61
Polypropylene Syringes	.61
5mm & 10mm NMR Tube Septa	.62
Bruker Match™ NMR Tube Rack	.62
Permanent Markers	.63
Silicone Rubber Stoppers	<u>.</u> 63
Spinner Turbine Maintenance Guide64, 65,	66

 $\mathsf{MATCH^{\mathsf{TM}}} \text{ is a trademark of Bruker BioSpin GmbH.} \quad \bullet \quad \mathsf{PYREX}^{\circledcirc} \text{ is a registered trademark of Corning, Inc.}$ DURAN $^{\circ}$ is a registered trademark of The SCHOTT-Group. • KYNAR $^{\circ}$ & KYNAR FLEX $^{\circ}$ are registered $trademarks of Atofina \ Chemicals, Inc. \bullet \ Protelyte @is a registered \ trademark of \ Hamilton \ Company. \ SUPRASIL @is a registered \ trademark of \ Hamilton \ Company. \ SUPRASIL @is a registered \ trademark of \ Hamilton \ Company. \ SUPRASIL @is a registered \ trademark of \ Hamilton \ Company. \ SUPRASIL @is a registered \ trademark of \ Hamilton \ Company. \ SUPRASIL @is a registered \ trademark of \ Hamilton \ Company. \ SUPRASIL @is a registered \ trademark of \ Hamilton \ Company. \ SUPRASIL @is a registered \ trademark of \ Hamilton \ Company. \ SUPRASIL @is a registered \ trademark of \ Hamilton \ Company. \ SUPRASIL @is a registered \ trademark of \ Hamilton \ Company. \ SUPRASIL @is a registered \ trademark of \ Hamilton \ Company. \ SUPRASIL @is a registered \ trademark of \ Hamilton \ Company. \ SUPRASIL @is a registered \ trademark of \ Hamilton \ Company. \ SUPRASIL @is a registered \ trademark of \ Hamilton \ Company. \ SUPRASIL @is a registered \ trademark of \ Hamilton \ Company. \ SUPRASIL @is a registered \ trademark of \ Hamilton \ Company. \ SUPRASIL @is a registered \ trademark of \ Total \ Tota$ is a registered trademark of Heraeus Optics, LLC.

Index_____67, 68



Ordering & General Information

Customer Inquiries

Phone (International)	828.584.2600
Fax (International)	828.584.2604

E-mail

Technical Service	technicalservice@nmrtubes.com
Customer Service	customerservice@nmrtubes.com
Sales	_sales@nmrtubes.com

Placing an Order

Our Customer Service Department is open from 7:30 A.M. to 4:00 P.M. Eastern Time. Call us at 1.828.584.2600. Orders may be placed by FAX at 1.828.584.2604 24 hours a day or at our online store at nmrtubes.com. Please help us expedite shipment of your order by including the following information:

- Purchase Order Number
- Your name and phone number
- Shipping address
- User name and phone number
- Billing address
- Special shipping/packing instructions
- Catalog number where applicable

Payment Terms

Net 30 days from invoice date with prior credit approval. Past due invoices will be subject to a 1.5% per month service charge; 18% per annum. We reserve the right to request payment in advance or COD terms on initial orders. We also accept Visa, MasterCard and American Express.







Ordering & General Informartion



GPE SCIENTIFIC LIMITED

Greaves Way Industrial Estate Stanbridge Road, Leighton Buzzard Bedfordshire, LU7 4UB, England

Phone +44 (0) 1525 382277 Fax +44 (0) 1525 382263 Email sales@gpescientific.co.uk Website www.gpescientific.co.uk




Norell, Inc. is pleased to introduce the newest innovation in 5mm and 3mm OD NMR tubes and closures: the NORELL® Secure Series™ line of NMR tubes paired with the NORELL® NorLoc II Security Cap™.

The Secure Series™ NMR tubes feature several patented design elements that add a superior level of sample containment and isolation, safeguarding the integrity of precious or critical NMR samples and assuring secure retention of the NMR tube in the spinner turbine.

Security Band

- A patented Security BandTM that engages and locks into the NorLoc II Security CapTM, securely joining the cap to the NMR tube.
- The edge of the Security Band™ also denotes a stop position for partial, temporary cap placement, allowing quick and easy access to the NMR tube.
- A patented proprietary surface treatment with a unique textured surface ensures precise and positive retention in Bruker, Agilent/Varian and Jeol spinner turbines.
- A patented marking or label area that also functions as a clear visual indicator, defining the limit for full and complete closure with the NorLoc™ II Security CapTM.

See Page 54 for more information about NorLoc Generation II Caps.



- The Secure Series™ NMR tubes are available in two types: the Secure 33 SeriesTM and the Secure 55 SeriesTM in both 178mm and 203mm lenaths.
- The Secure 33 SeriesTM NMR tubes are made from ASTM Type I Class A borosilicate glass (Pyrex® 7740 or equivalent) and have comparable glass properties to the Norell Select SeriesTM NMR tubes.

Proprietary Surface Treatment for Secure Turbine Retention

- The Secure 55 Series™ NMR tubes are made from ASTM Type I Class B borosilicate glass (N-51A or equivalent) and have comparable glass properties to the Norell Standard Series™ NMR tubes.
- The Secure SeriesTM NMR tubes remain completely compatible with standard, classic NMR tube caps in both 5mm and 3mm sizes.

The Secure 55 Series™ NMR Sample Tubes for Routine NMR

The Secure 55 Series™ NMR tubes are made from ASTM Type I Class B borosilicate glass ("high expansion" borosilicate glass such as Kimble N-51A or equivalent) and parallel the properties of the Standard Series™ NMR tubes from Norell. These tubes are ideal for near room temperature analyses of routine samples exposed only to slight thermal gradients. Due to the larger coefficient of thermal expansion of this glass type, we do not recommend fusing these NMR tubes to glass vacuum manifolds or other glass laboratory apparatus, because these are usually constructed from low expansion borosilicate glass such as Pyrex[®] 7740. The dissimilar thermal expansion rates of the two glass types can result in cracking or breaking of the glass-to-glass seal.

5mm Ultra-Precision, High-Precision & Precision NMR Sample Tubes

Item No.	Spinner Turbine	MHz	O.D. (mm)	I.D. (mm)	Concentricity (mm)	Camber ±(mm)	Length (mm)	Packed In Lots of
S55-1000-050-1780	Bruker	1,000	4.97 ± 0.004	4.20 ± 0.006	0.003	0.004	1 <i>7</i> 8	5
S55-1000-050-2030	Agilent/Varian	1,000	4.97 ± 0.004	4.20 ± 0.006	0.003	0.004	203	5
S55-0800-050-1780	Bruker	800	4.97 ± 0.005	4.20 ± 0.012	0.004	0.005	178	5
S55-0800-050-2030	Agilent/Varian	800	4.97 ± 0.005	4.20 ± 0.012	0.004	0.005	203	5
S55-0600-050-1780	Bruker	600	4.97 ± 0.006	4.20 ± 0.012	0.004	0.006	178	5
S55-0600-050-2030	Agilent/Varian	600	4.97 ± 0.006	4.20 ± 0.012	0.004	0.006	203	5
S55-0500-050-1780	Bruker	500	4.97 ± 0.013	4.20 ± 0.025	0.005	0.013	178	5
\$55-0500-050-2030	Agilent/Varian	500	4.97 ± 0.013	4.20 ± 0.025	0.005	0.013	203	5
S55-0400-050-1780	Bruker	400	4.97 ± 0.013	4.20 ± 0.025	0.007	0.019	1 <i>7</i> 8	5
\$55-0400-050-2030	Agilent/Varian	400	4.97 ± 0.013	4.20 ± 0.025	0.007	0.019	203	5
S55-0300-050-1780	Bruker	300	4.97 ± 0.025	4.20 ± 0.025	0.007	0.025	1 <i>7</i> 8	25
\$55-0300-050-2030	Agilent/Varian	300	4.97 ± 0.025	4.20 ± 0.025	0.007	0.025	203	25
S55-00GS-050-1780	Bruker	300	4.97 ± 0.025	4.20 ± 0.025	0.010	0.038	1 <i>7</i> 8	25
\$55-00GS-050-2030	Agilent/Varian	300	4.97 ± 0.025	4.20 ± 0.025	0.010	0.038	203	25
\$55-0200-050-1780	Bruker	200	4.97 ± 0.030	4.20 ± 0.030	0.010	0.040	1 <i>7</i> 8	25
\$55-0200-050-2030	Agilent/Varian	200	4.97 ± 0.030	4.20 ± 0.030	0.010	0.040	203	25

5mm Economy High-Throughput NMR Sample Tubes

Item No.	Spinner Turbine	MHz	O.D. (mm)	I.D. (mm)	Concentricity (mm)	Camber ±(mm)	Length (mm)	Packed In Lots of
S55-0HTP-050-1780	Bruker	HTPLUS	4.97 ± 0.050	4.20 ± 0.050	0.020	0.070	178	50
S55-0HTP-050-2030	Agilent/Varian	HTPLUS	4.97 ± 0.050	4.20 ± 0.050	0.020	0.070	203	50
S55-00HT-050-1780	Bruker	HT	4.97 ± 0.050	4.20 ± 0.050	0.025	0.075	178	100
S55-00HT-050-2030	Agilent/Varian	HT	4.97 ± 0.050	4.20 ± 0.050	0.025	0.075	203	100

The Secure 33 Series™ NMR Sample Tubes for High Resolution NMR

The Secure 33 SeriesTM NMR tubes are made from ASTM Type I Class A borosilicate glass ("low expansion" borosilicate glass such as Corning Pyrex[®] 7740 or equivalent) and match the properties of the Select SeriesTM NMR tubes from Norell. Because of the low coefficient of thermal expansion, Secure 33 SeriesTM NMR tubes show a high degree of thermal shock resistance, a necessary attribute to prevent breakage when large temperature variations are expected in variable temperature studies, degassing samples through freeze-pump-thaw cycles, etc.

5mm Ultra-Precision NMR Sample Tubes

Item No.	Spinner Turbine	MHz	O.D. (mm)	I.D. (mm)	Concentricity (mm)	Camber ±(mm)	Length (mm)	Packed In Lots of
S33-1000-050-1780	Bruker	1000	4.97 ± 0.003	4.20 ± 0.006	0.0018	0.0027	178	5
S33-1000-050-2030	Agilent/Varian	1000	4.97 ± 0.003	4.20 ± 0.006	0.0018	0.0027	203	5
S33-0900-050-1780	Bruker	900	4.97 ± 0.004	4.20 ± 0.006	0.0020	0.0030	178	5
S33-0900-050-2030	Agilent/Varian	900	4.97 ± 0.004	4.20 ± 0.006	0.0020	0.0030	203	5
S33-0800-050-1780	Bruker	800	4.97 ± 0.005	4.20 ± 0.012	0.0025	0.0038	178	5
S33-0800-050-2030	Agilent/Varian	800	4.97 ± 0.005	4.20 ± 0.012	0.0025	0.0038	203	5
S33-0600-050-1780	Bruker	600	4.97 ± 0.006	4.20 ± 0.012	0.0040	0.0060	178	5
S33-0600-050-2030	Agilent/Varian	600	4.97 ± 0.006	4.20 ± 0.012	0.0040	0.0060	203	5
S33-0500-050-1780	Bruker	500	4.97 ± 0.013	4.20 ± 0.025	0.0050	0.0130	178	5
S33-0500-050-2030	Agilent/Varian	500	4.97 ± 0.013	4.20 ± 0.025	0.0050	0.0130	203	5
S33-0400-050-1780	Bruker	400	4.97 ± 0.013	4.20 ± 0.025	0.0070	0.0190	178	5
S33-0400-050-2030	Agilent/Varian	400	4.97 ± 0.013	4.20 ± 0.025	0.0070	0.0190	203	5
S33-0300-050-1780	Bruker	300	4.97 ± 0.025	4.20 ± 0.025	0.0070	0.0250	178	5
S33-0300-050-2030	Agilent/Varian	300	4.97 ± 0.025	4.20 ± 0.025	0.0070	0.0250	203	5
S33-0200-050-1780	Bruker	200	4.97 ± 0.030	4.20 ± 0.030	0.0090	0.0350	178	5
S33-0200-050-2030	Agilent/Varian	200	4.97 ± 0.030	4.20 ± 0.030	0.0090	0.0350	203	5





3mm Ultra-Precision NMR Sample Tubes

Item No.	Spinner Turbine	MHz	O.D. (mm)	I.D. (mm)	Concentricity (mm)	Camber ±(mm)	Length (mm)	Packed In Lots of
S33-1000-030-1780	Bruker	1000	2.99 ± 0.003	2.41 ± 0.006	0.0018	0.0027	178	5
S33-1000-030-2030	Agilent/Varian	1000	2.99 ± 0.003	2.41 ± 0.006	0.0018	0.0027	203	5
S33-0900-030-1780	Bruker	900	2.99 ± 0.004	2.41 ± 0.006	0.0020	0.0030	178	5
\$33-0900-030-2030	Agilent/Varian	900	2.99 ± 0.004	2.41 ± 0.006	0.0020	0.0030	203	5
S33-0800-030-1780	Bruker	800	2.99 ± 0.005	2.41 ± 0.010	0.0025	0.0038	178	5
\$33-0800-030-2030	Agilent/Varian	800	2.99 ± 0.005	2.41 ± 0.010	0.0025	0.0038	203	5
S33-0600-030-1780	Bruker	600	2.99 ± 0.006	2.41 ± 0.012	0.0040	0.0060	178	5
\$33-0600-030-2030	Agilent/Varian	600	2.99 ± 0.006	2.41 ± 0.012	0.0040	0.0060	203	5
S33-0500-030-1780	Bruker	500	2.99 ± 0.010	2.41 ± 0.015	0.0050	0.0130	178	5
\$33-0500-030-2030	Agilent/Varian	500	2.99 ± 0.010	2.41 ± 0.015	0.0050	0.0130	203	5
S33-0400-030-1780	Bruker	400	2.99 ± 0.013	2.41 ± 0.020	0.0070	0.0190	178	5
\$33-0400-030-2030	Agilent/Varian	400	2.99 ± 0.013	2.41 ± 0.020	0.0070	0.0190	203	5
S33-0300-030-1780	Bruker	300	2.99 ± 0.025	2.41 ± 0.025	0.0070	0.0250	178	5
\$33-0300-030-2030	Agilent/Varian	300	2.99 ± 0.025	2.41 ± 0.025	0.0070	0.0250	203	5
S33-0200-030-1780	Bruker	200	2.99 ± 0.030	2.41 ± 0.030	0.0100	0.0380	178	5
\$33-0200-030-2030	Agilent/Varian	200	2.99 ± 0.030	2.41 ± 0.030	0.0100	0.0380	203	5



Select Series[™] for High-Resolution NMR

Manufactured from ASTM Type 1 Class A Glass, Commonly Referred to as Pyrex®

Our "Select SeriesTM" NMR tubes are manufactured out of ASTM Type 1 Class A glass, commonly referred to as Pyrex[®] 7740 (Corning), Duran[®] (Schott Glass), or Kimax[®] KG-33 (Kimble) glass. Key properties that make this glass type desirable for NMR are its high degree of thermal shock resistance and low expansion coefficient. This allows for a greater margin of safety from breakage when used in variable temperature applications and freeze/thaw cycling, or under any other application where large temperature variations are required in the experiment. Each NMR tube is checked for concentricity and camber specifications utilizing the latest computer technology. At Norell we have taken NMR tube manufacturing to a new level of science.

10mm Ultra-Precision NMR Sample Tubes

Item No.	MHz	Oa.D. (mm)	I.D. (mm)	Concentricity (mm)	Camber ±(mm)	Length (mm)	Packed In Lots of
S-10-600-7	600	10.00 ± 0.006	8.76 ± 0.012	0.004	0.006	1 <i>7</i> 8	5
S-10-600-8	600	10.00 ± 0.006	8.76 ± 0.012	0.004	0.006	203	5
S-10-500-7	500	10.00 ± 0.013	8.76 ± 0.025	0.005	0.007	178	5
S-10-500-8	500	10.00 ± 0.013	8.76 ± 0.025	0.005	0.007	203	5



Item No.	MHz	O.D. (mm)	I.D. (mm)	Concentricity (mm)	Camber ±(mm)	Length (mm)	Packed In Lots of
S-5-1000-7	1000	4.97 ± 0.003	4.20 ± 0.006	0.0018	0.0027	178	5
S-5-1000-8	1000	4.97 ± 0.003	4.20 ± 0.006	0.0018	0.0027	203	5
S-5-900-7	900	4.97 ± 0.004	4.20 ± 0.006	0.0020	0.0030	178	5
S-5-900-8	900	4.97 ± 0.004	4.20 ± 0.006	0.0020	0.0030	203	5
S-5-800-7	800	4.97 ± 0.005	4.20 ± 0.012	0.0025	0.0038	178	5
S-5-800-8	800	4.97 ± 0.005	4.20 ± 0.012	0.0025	0.0038	203	5
S-5-600-7	600	4.97 ± 0.006	4.20 ± 0.012	0.0040	0.0060	178	5
S-5-600-8	600	4.97 ± 0.006	4.20 ± 0.012	0.0040	0.0060	203	5
S-5-500-7	500	4.97 ± 0.013	4.20 ± 0.025	0.0050	0.0130	178	5
S-5-500-8	500	4.97 ± 0.013	4.20 ± 0.025	0.0050	0.0130	203	5
S-5-400-7	400	4.97 ± 0.013	4.20 ± 0.025	0.0070	0.0190	178	5
S-5-400-8	400	4.97 ± 0.013	4.20 ± 0.025	0.0070	0.0190	203	5
S-5-300-7	300	4.97 ± 0.025	4.20 ± 0.025	0.0070	0.0250	178	5
S-5-300-8	300	4.97 ± 0.025	4.20 ± 0.025	0.0070	0.0250	203	5
S-5-200-7	200	4.97 ± 0.030	4.20 ± 0.030	0.0090	0.0350	178	5
S-5-200-8	200	4.97 ± 0.030	4.20 ± 0.030	0.0090	0.0350	203	5





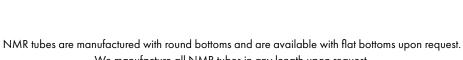
Select Series™ for High-Resolution NMR



3mm & 4mm Ultra-Precision & High-Throughput NMR Sample Tubes

Item No.	MHz	O.D. (mm)	I.D. (mm)	Concentricity (mm)	Camber ±(mm)	Length (in)	Packed In Lots of
S-3-1000-7	1000	2.99 ± 0.003	2.41 ± 0.006	0.0018	0.0027	178	5
S-3-1000-8	1000	2.99 ± 0.003	2.41 ± 0.006	0.0018	0.0027	203	5
S-3-900-7	900	2.99 ± 0.004	2.41 ± 0.006	0.0020	0.0030	178	5
S-3-900-8	900	2.99 ± 0.004	2.41 ± 0.006	0.0020	0.0030	203	5
S-3-800-7	800	2.99 ± 0.005	2.41 ± 0.010	0.0025	0.0038	178	5
S-3-800-8	800	2.99 ± 0.005	2.41 ± 0.010	0.0025	0.0038	203	5
S-3-600-7	600	2.99 ± 0.006	2.41 ± 0.012	0.0040	0.0060	178	5
S-3-600-8	600	2.99 ± 0.006	2.41 ± 0.012	0.0040	0.0060	203	5
S-3-500-7	500	2.99 ± 0.010	2.41 ± 0.015	0.0050	0.0130	1 <i>7</i> 8	5
S-3-500-8	500	2.99 ± 0.010	2.41 ± 0.015	0.0050	0.0130	203	5
S-3-400-7	400	2.99 ± 0.013	2.41 ± 0.020	0.0070	0.0190	178	5
S-3-400-8	400	2.99 ± 0.013	2.41 ± 0.020	0.0070	0.0190	203	5
S-3-300-7	300	2.99 ± 0.025	2.41 ± 0.025	0.0070	0.0250	178	5
S-3-300-8	300	2.99 ± 0.025	2.41 ± 0.025	0.0070	0.0250	203	5
S-3-200-7	200	2.99 ± 0.030	2.41 ± 0.030	0.0100	0.0380	1 <i>7</i> 8	5
S-3-200-8	200	2.99 ± 0.030	2.41 ± 0.030	0.0100	0.0380	203	5
S-3-HT-7	HT	2.99 ± 0.030	2.41 ± 0.030	0.0110	0.0400	1 <i>7</i> 8	25
S-3-HT-8	HT	2.99 ± 0.030	2.41 ± 0.030	0.0110	0.0400	203	25
C 4 400 7							
S-4-600-7							
S-4-600-8							

We manufacture all NMR tubes in any length upon request.





Select Series™ for High-Resolution NMR

Select Series™ NMR Sample Tubes for Ceramic Turbines

Ceramic spinner turbines, often relied upon for variable or high temperature applications, are manufactured to extremely precise dimensional specifications.

Unlike conventional room temperature turbines made from polymers such as POM (acetal, or polyoxymethylene) and Kel-F (PCTFE, or polychlorotrifluoroethylene) or even variable temperature turbines made from PEEK (polyetheretherketone) which can flex and accommodate larger diameter tubes to a certain degree, most ceramic turbines will not tolerate even a slightly larger diameter tube.

Ceramic turbines, composed of a very hard, rigid and brittle refractory substance, cannot flex in the slightest degree, and many of the ones currently available do not incorporate any design features permitting some degree of flexure.

To compensate for this inability, the inner diameter of ceramic turbines must be very precise and uniform from one to another, ensuring consistent performance across multiple turbines and tubes.

Accordingly, the NMR sample tubes used with ceramic turbines must meet stringent dimensional specifications as well.

When working under variable temperature conditions, the tube diameter specifications narrow and tighten even more to take account of any slight thermal expansions or contractions that can result.



To meet this stringent diameter requirement, Norell has developed a new line of NMR sample tubes, including both 5mm and 3mm O.D. sizes, that adhere to strict outside diameter specifications that are very tightly controlled.

Select Series™ for High-Resolution NMR

Select Series™ NMR Sample Tubes for Ceramic Turbines

Item No.	MHz	O.D. (mm)	I.D. (mm)	Concentricity (mm)	Camber ± (mm)	Length (mm)	Packed In Lots Of
CTS-5-900-7	900	4.93 +0.000 -0.008	4.16 ±0.006	0.0020	0.0030	1 <i>7</i> 8	5
CTS-5-900-8	900	4.93 +0.000 -0.008	4.16 ±0.006	0.0020	0.0030	203	5
CTS-5-800-7	800	4.93 +0.000 -0.010	4.16 ±0.012	0.0025	0.0038	178	5
CTS-5-800-8	800	4.93 +0.000 -0.010	4.16 ±0.012	0.0025	0.0038	203	5
CTS-5-600-7	600	4.93 +0.000 -0.012	4.16 ±0.012	0.0040	0.0060	1 <i>7</i> 8	5
CTS-5-600-8	600	4.93 +0.000 -0.012	4.16 ±0.012	0.0040	0.0060	203	5
CTS-5-500-7	500	4.93 +0.000 -0.026	4.16 ±0.025	0.0050	0.0130	1 <i>7</i> 8	5
CTS-5-500-8	500	4.93 +0.000 -0.026	4.16 ±0.025	0.0050	0.0130	203	5
CTS-3-900-7	900	2.95 +0.000 -0.008	2.37 ±0.006	0.0020	0.0030	178	5
CTS-3-900-8	900	2.95 +0.000 -0.008	2.37 ±0.006	0.0020	0.0030	203	5
CTS-3-800-7	800	2.95 +0.000 -0.010	2.37 ±0.010	0.0025	0.0038	178	5
CTS-3-800-8	800	2.95 +0.000 -0.010	2.37 ±0.010	0.0025	0.0038	203	5
CTS-3-600-7	600	2.95 +0.000 -0.012	2.37 ±0.012	0.0040	0.0060	178	5
CTS-3-600-8	600	2.95 +0.000 -0.012	2.37 ±0.012	0.0040	0.0060	203	5
CTS-3-500-7	500	2.95 +0.000 -0.020	2.37 ±0.015	0.0050	0.0130	1 <i>7</i> 8	5
CTS-3-500-8	500	2.95 +0.000 -0.020	2.37 ±0.015	0.0050	0.0130	203	5



STANDARD SERIESTM

Standard Series™ for Routine NMR

Manufactured from ASTM Type 1 Class B glass, commonly referred to as N-51A

Our "Standard SeriesTM" NMR tubes are manufactured out of ASTM Type 1 Class B glass, commonly referred to as N-51A. Applications that are suited for using this type of glass are routine NMR where samples are run under room temperatures with no thermal gradients. It is therefore not recommended to fuse this glass with standard vacuum manifolds and the like, since these are generally made out of Type 1 Class A glass. Each NMR tube is checked for concentricity and camber specifications utilizing the latest computer technology. At Norell we have taken NMR tube manufacturing to a new level of science.

5mm Ultra-Precision, High-Precision & Precision NMR Sample Tubes

Item No.	MHz	O.D. (mm)	I.D. (mm)	Concentricity (mm)	Camber ±(mm)	Length (mm)	Packed In Lots of
5020-USP-7	1000	4.97 ± 0.004	4.20 ± 0.006	0.003	0.004	1 <i>7</i> 8	5
5020-USP-8	1000	4.97 ± 0.004	4.20 ± 0.006	0.003	0.004	203	5
5010-USP-7	<i>7</i> 50	4.97 ± 0.005	4.20 ± 0.012	0.004	0.005	1 <i>7</i> 8	5
5010-USP-8	<i>7</i> 50	4.97 ± 0.005	4.20 ± 0.012	0.004	0.005	203	5
509-UP-7	600	4.97 ± 0.006	4.20 ± 0.012	0.004	0.006	1 <i>7</i> 8	5
509-UP-8	600	4.97 ± 0.006	4.20 ± 0.012	0.004	0.006	203	5
508-UP-7	500	4.97 ± 0.013	4.20 ± 0.025	0.005	0.013	178	5
508-UP-8	500	4.97 ± 0.013	4.20 ± 0.025	0.005	0.013	203	5
507-HP-7	400	4.97 ± 0.013	4.20 ± 0.025	0.007	0.019	178	5
507-HP-8	400	4.97 ± 0.013	4.20 ± 0.025	0.007	0.019	203	5
506-P-7	300	4.97 ± 0.025	4.20 ± 0.025	0.007	0.025	178	25
506-P-8	300	4.97 ± 0.025	4.20 ± 0.025	0.007	0.025	203	25
XR-55 [™] -7	300	4.97 ± 0.025	4.20 ± 0.025	0.010	0.038	1 <i>7</i> 8	25
XR-55 [™] -8	300	4.97 ± 0.025	4.20 ± 0.025	0.010	0.038	203	25
505-P-7	200	4.97 ± 0.030	4.20 ± 0.030	0.010	0.040	1 <i>7</i> 8	25
505-P-8	200	4.97 ± 0.030	4.20 ± 0.030	0.010	0.040	203	25



Standard Series[™] for Routine NMR



5mm Economy High-Throughput NMR Sample Tubes

Item No.	MHz	O.D. (mm)	I.D. (mm)	Concentricity (mm)	Camber ±(mm)	Length (mm)	Packed In Lots of
502-7	HTPLUS	4.97 ± 0.050	4.20 ± 0.050	0.020	0.070	1 <i>7</i> 8	50
502-8	HTPLUS	4.97 ± 0.050	4.20 ± 0.050	0.020	0.070	203	50
552-7	HTPLUS	4.97 ± 0.050	4.20 ± 0.050	0.020	0.070	1 <i>7</i> 8	5
552-8	HTPLUS	4.97 ± 0.050	4.20 ± 0.050	0.020	0.070	203	5
ST500-7	HT	4.97 ± 0.070	4.20 ± 0.070	0.025	0.075	1 <i>7</i> 8	100
ST500-8	HT	4.97 ± 0.070	4.20 ± 0.070	0.025	0.075	203	100
ST550-7	HT	4.97 ± 0.070	4.20 ± 0.070	0.025	0.075	1 <i>7</i> 8	5
ST550-8	HT	4.97 ± 0.070	4.20 ± 0.070	0.025	0.075	203	5



STANDARD SERIESTM

Standard Series[™] for Routine NMR

10mm Ultra-Precision & Precision NMR Sample Tubes

Item No.	MHz	O.D. (mm)	I.D. (mm)	Concentricity (mm)	Camber ±(mm)	Length (mm)	Packed In Lots of
1008-UP-7	400	10.00 ± 0.013	8.76 ± 0.025	0.005	0.007	178	5
1008-UP-8	400	10.00 ± 0.013	8.76 ± 0.025	0.005	0.007	203	5
1005-P-7	300	10.00 ± 0.013	8.76 ± 0.025	0.020	0.013	178	5
1005-P-8	300	10.00 ± 0.013	8.76 ± 0.025	0.020	0.013	203	5



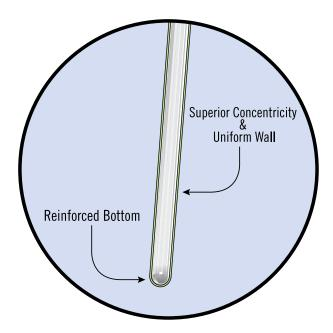
10mm Economy NMR Sample Tubes

Item No.	MHz	O.D. (mm)	I.D. (mm)	Concentricity (mm)		Length (mm)	
1001-7	200	10.00 ± 0.013	8.76 ± 0.025	nominal	nominal	1 <i>7</i> 8	100
1001-8	200	10.00 ± 0.013	8.76 ± 0.025	nominal	nominal	203	100

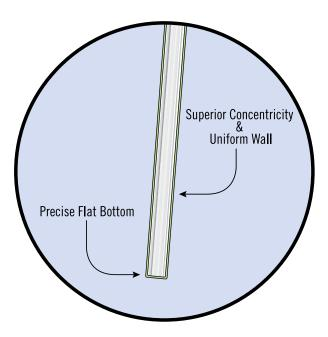


Standard Series[™] for Routine NMR

NORELL' Reinforced Bottom NMR Tube



NORELL' Flat Bottom NMR Tube



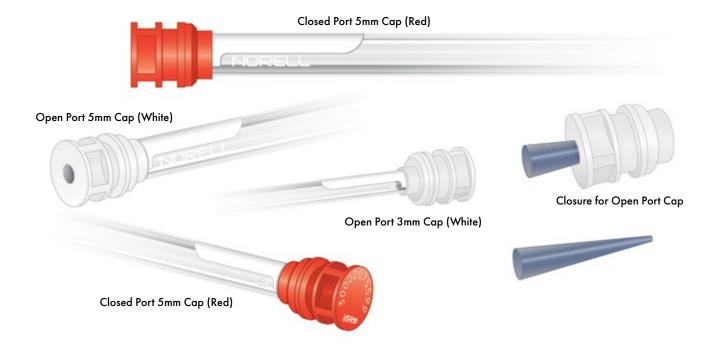
Through our advanced manufacturing process, the NMR tube bottoms are uniformly hemispherical and consistent, thereby minimizing shimming and susceptibility differences among samples. This uniformity extends throughout the wall thickness of the tubes, maximizing the concentricity among tubes and lots. This translates to more consistent placement of the contained sample volumes in today's advanced, highly homogeneous, high field NMR magnets.



Integrated Closure System

Sample VaultTM Series NMR tubes with Sample VaultTM caps (U.S. Patent No. 8,054,080), are engineered for a new generation of high-throughput lab automation systems, including the Bruker SampleJet. Designed to be used with 96 position carriers using 103.5mm (about 4") long NMR tubes with open port caps, or 178mm (7") long NMR tubes with closed port caps, Sample VaultTM caps have superior holding and sealing capabilities which eliminate cap / tube failure in your instrument. Our patented design incorporates a white band positioned on the NMR tube that aligns with the base of the cap, indicating a properly locked position. Together, our Sample VaultTM caps and Sample VaultTM tubes form an integrated closure system for fail-safe delivery of your sample into the magnet. We offer Sample VaultTM tubes in both 3mm & 5mm outer diameters for use up to 700 MHz and 950 MHz. Our proven quality and innovative engineering speaks for itself.

SAMPLE VAULT SERIES



- Engineered for a new generation of high-throughput lab automation sytems, such as the SampleJet™ system from Bruker.
- Two precision types available for up to 700 MHz and 950 MHz spectrometers.
- Superior Sample Vault™ cap (U.S. Patent No.8,054,080) attaches semi-permanently for multiple uses and for critical applications.
- Choice of two Sample Vault[™] cap styles: either closed port or open port, giving you the ultimate in choice of sample sealing.
- Closures are available to seal the Sample VaultTM Open Port caps. They are made of a soft, resilient silicone rubber that forms a very effective seal, with a high degree of inertness, solvent resistance and high temperature capability (up to 200°C). The closures are easily removed, and may be trimmed to length with a knife blade or scissors.
- Safe for cold refrigeration storage, works with cryo-probes and variable temperature studies.

Sample Vault[™] Series NMR Tube Specifications

PACKED IN LOTS OF 96 WITH CAPS. CHOOSE OPEN OR CLOSED PORT. PRODUCTS MARKED IN RED BELOW SHIP IN SAMPLE VAULT™ BIOPOLYMER TUBE RACKS.

Item No.	MHz Rating	Cap Type	Cap Color	OD	Wall Size	Concentricity	Camber	Length
SVCP-5-103.5-96PK	Up to 700 MHz	Closed	Red	5mm	0.38mm	40 µm	60 µm	103.5mm
SVOP-5-103.5-96PK	Up to 900 MHz	Uncoded Open	White	5mm	0.38mm	40 µm	60 µm	103.5mm
SVCP-5-178-96PK	Up to 700 MHz	Closed	Red	5mm	0.38mm	40 µm	60 µm	178mm
SVOP-5-103.5-CC-96PK	Up to 900 MHz	Coded Open	Black	5mm	0.38mm	40 µm	60 µm	103.5mm
SVCP-3-178-96PK	Up to 700 MHz	Closed	Red	3mm	0.38mm	40 µm	60 µm	178mm
SVOP-3-103.5-96PK	Up to 900 MHz	Uncoded Open	White	3mm	0.38mm	40 µm	60 µm	103.5mm
SVOP-3-178-96PK	Up to 700 MHz	Open	White	3mm	0.38mm	40 µm	60 µm	178mm
SVOP-3-103.5-CC-96PK	Up to 900 MHz	Coded Open	Black	3mm	0.38mm	40 µm	60 µm	103.5mm
SVCP-Super-5-103.5-96PK	Up to 950 MHz	Closed	Red	5mm	0.38mm	20 µm	30 µm	103.5mm
SVOP-Super-5-103.5-96PK	Up to 950 MHz	Open	White	5mm	0.38mm	20 µm	30 µm	103.5mm
SVCP-Super-5-178-96PK	Up to 950 MHz	Closed	Red	5mm	0.38mm	20 µm	30 µm	178mm
SVOP-Super-5-178-96PK	Up to 950 MHz	Open	White	5mm	0.38mm	20 µm	30 µm	178mm
SVCP-Super-3-103.5-96PK	Up to 950 MHz	Closed	Red	3mm	0.38mm	20 µm	30 µm	103.5mm
SVOP-Super-3-103.5-96PK	Up to 950 MHz	Open	White	3mm	0.38mm	20 µm	30 µm	103.5mm
SVCP-Super-3-178-96PK	Up to 950 MHz	Closed	Red	3mm	0.38mm	20 µm	30 µm	178mm
SVOP-Super-3-178-96PK	Up to 950 MHz	Open	White	3mm	0.38mm	20 μm	30 µm	178mm

Medium Wall and Heavy Wall Sample Vault™ NMR Tubes

PACKED IN LOTS OF 5 WITH CAPS. CHOOSE OPEN OR CLOSED PORT.

Item No.	MHz Rating	Сар Туре	OD (mm)	ID (mm)	Wall (mm)	Length (mm)	Concentricity	Camber
SVCP-Super-5-MW-103.5-5	Up to 950 MHz	Closed	4.97 ± 0.013	3.43 ± 0.025	0.8	103.5	20 µm	30 µm
SVOP-Super-5-MW-103.5-5	Up to 950 MHz	Open	4.97 ± 0.013	3.43 ± 0.025	0.8	103.5	20 µm	30 µm
SVCP-Super-5-HW-103.5-5	Up to 950 MHz	Closed	4.97 ± 0.013	2.20 ± 0.025	1.4	103.5	20 µm	30 µm
SVOP-Super-5-HW-103.5-5	Up to 950 MHz	Open	4.97 ± 0.013	2.20 ± 0.025	1.4	103.5	20 µm	30 µm

Closures to Seal the Sample Vault™ Open Port Caps

THIS CLOSURE WILL FIT BOTH THE 3MM AND 5MM SAMPLE VAULT™ OPEN PORT CAPS.

Item No.	Description	Color	Packed in Lots of
CVC CAAADIEVAAIIIT CDC	Tapered Silicone	Clear	50
SVC-SAMPLEVAULT-SRS	Rubber Plug	Translucent	100

Sample Vault™ Caps

PACKED IN LOTS OF 96. CHOOSE OPEN OR CLOSED PORT.

Item No.	Cap Type	Cap Color	Size
SVCP-SAMPLEVAULT-3-96PK	Closed Port	Red	3 mm
SVOP-SAMPLEVAULT-3-96PK	Open Port	White	3 mm
SVCP-SAMPLEVAULT-5-96PK	Closed Port	Red	5 mm
SVOP-SAMPLEVAULT-5-96PK	Open Port	White	5 mm

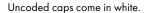
Sample Vault[™] for Bruker SampleJet

NMR sample tube rack manufactured from laboratory engineered high strength & high modulus biopolymer.

- 96 position NMR sample tube rack for use in SampleJet systems.
- Available with coded & non-coded, superior Sample VaultTM NMR sample tube caps.
- Currently available in 3mm & 5mm NMR sample tubes.
- 1mm & 1.7mm NMR sample tube versions coming soon.

SampleJet is a trademark of Bruker-Physik AG

Available in open port, coded or uncoded for 3mm or 5mm applications. See standard cap options below. Other cap colors available upon request.







Coded caps come in black.







Sample Vault™ Series NMR Tube Specifications

PACKED IN LOTS OF 96 WITH CAPS. CHOOSE OPEN OR CLOSED PORT. SHIPS IN OUR COMPOSTABLE BIOPOLYMER TUBE RACK.

Item No.	MHz Rating	Cap Type	Cap Color	OD	Wall Size	Concentricity	Camber	Length
SVOP-5-103.5-96PK	Up to 900 MHz	Uncoded Open	White	5mm	0.38mm	40 µm	60 µm	103.5mm
SVOP-5-103.5-CC-96PK	Up to 900 MHz	Coded Open	Black	5mm	0.38mm	40 µm	60 µm	103.5mm
SVOP-3-103.5-96PK	Up to 900 MHz	Uncoded Open	White	3mm	0.38mm	40 µm	60 µm	103.5mm
SVOP-3-103.5-CC-96PK	Up to 900 MHz	Coded Open	Black	3mm	0.38mm	40 µm	60 µm	103.5mm

5mm Natural Quartz NMR Sample Tubes

Recommended for Boron NMR [< 0.1 ppm Boron] and/or UV catalyzed reactions in the region above 210nm [90%T @ 210nm]. Medium and heavy wall NMR tubes are now available, in addition to standard, thin wall NMR tubes, as shown in the tables below.



5mm Thin Wall Natural Quartz NMR Sample Tubes

Item No.	MHz	O.D. (mm)	I.D. (mm)	Length (mm)	Packed In Lots of
S-5-500-QTZ-7	500	4.97 ± 0.013	4.20 ± 0.025	178	5
S-5-500-QTZ-8	500	4.97 ± 0.013	4.20 ± 0.025	203	5
S-5-600-QTZ-7	600	4.97 ± 0.006	4.20 ± 0.012	178	5
S-5-600-QTZ-8	600	4.97 ± 0.006	4.20 ± 0.012	203	5

5mm Medium Wall Natural Quartz NMR Sample Tubes

Item No.	MHz	O.D. (mm)	I.D. (mm)	Length (mm)	Packed In Lots of
S-5-500-QTZ-MW-7	500	4.95 ±0.013	3.40 ±0.025	178	1
S-5-500-QTZ-MW-8	500	4.95 ±0.013	3.40 ±0.025	203	1
S-5-600-QTZ-MW-7	600	4.95 ±0.006	3.40 ±0.012	178	1
S-5-600-QTZ-MW-8	600	4.95 ±0.006	3.40 ±0.012	203	1

5mm Heavy Wall Natural Quartz NMR Sample Tubes

Item No.	MHz	O.D. (mm)	I.D. (mm)	Length (mm)	Packed In Lots of
S-5-500-QTZ-HW-7	500	4.95 ±0.013	2.15 ±0.025	178	1
S-5-500-QTZ-HW-8	500	4.95 ±0.013	2.15 ±0.025	203	1
S-5-600-QTZ-HW-7	600	4.95 ±0.006	2.15 ±0.012	178	1
S-5-600-QTZ-HW-8	600	4.95 ±0.006	2.15 ±0.012	203	1

S-5-600-QTZ



Natural Quartz EPR Sample Tubes

Norell EPR tubes produce lower background signals and have better resistance to breakage than competitor brands. Our proprietary technical treatment reduces background noise along with the benefit of protecting against tube breakage. Additionally, we have designed a new fluoropolymer closure system around our fire-polished tube ends that prevents sample loss during temperature gradients. Available in both standard and ultra precision. Supplied with tapered fluoropolymer caps.

Item No.	O.D. (mm)	I.D. (mm)	Wall (mm)	Length (mm)	Packed In Lots Of
S-4-2-EPR-250S	4.0	2.0	1.00	250	5
S-4-EPR-250S	4.0	3.0	0.50	250	5
S-4-EPR-250P	3.98 ± 0.015	2.95 ± 0.025	0.51	250	5
S-5-EPR-250S	5.0	4.0	0.50	250	5
S-5-EPR-250P	4.97 ± 0.013	4.14 ± 0.008	0.41	250	5

5mm Suprasil® Quartz NMR Sample Tubes

Recommended for Boron NMR [< 0.01 ppm Boron] and/or UV catalyzed reactions in the region above 190nm [90%T @ 190nm].

Item No.	MHz	O.D. (mm)	I.D. (mm)	Length (mm)	Packed in Lots of
S-5-500-SQTZ-7	500	4.97 ± 0.013	4.20 ± 0.025	178	1
S-5-500-SQTZ-8	500	4.97 ± 0.013	4.20 ± 0.025	203	1
S-5-600-SQTZ-7	600	4.97 ± 0.006	4.20 ± 0.012	178	1
S-5-600-SQTZ-8	600	4.97 ± 0.006	4.20 ± 0.012	203	1

Suprasil® Quartz EPR Sample Tubes

Recommended for UV catalyzed reactions in the region at and above 190nm. Provides greater reduction of background noise than natural quartz and is used primarily in studies where greater signal sensitivity is needed. Supplied with tapered fluoropolymer caps.

Item No.	O.D. (mm)	I.D. (mm)	Wall (mm)	Length (mm)	Packed in Lots of
S-4-EPRSQ-250S	4.0	3.0	0.50	250	1
S-4-EPRSQ-250P	3.98 ± 0.015	2.95 ± 0.025	0.51	250	1
S-5-EPRSQ-250S	5.0	4.0	0.50	250	1
S-5-EPRSQ-178P	4.97 ± 0.013	3.98 ± 0.08	0.50	178	1
S-5-EPRSQ-200P	4.97 ± 0.013	3.98 ± 0.08	0.50	200	1
S-5-EPRSQ-250P	4.97 ± 0.013	3.98 ± 0.08	0.50	250	1

S-5-500-SQTZ



Valved NMR Tubes for Vacuum & Reduced Pressure

Handle your NMR sample without flame-sealing your tubes. Fluoropolymer covered o-ring eliminates material incompatibilities. Completely greaseless fluoropolymer assembly, which is easy to use and to disassemble for cleaning. Includes female joint for quick attachment to your vacuum rack.

A vacuum level of 10-7 kPa (10-6 torr) can be attained with this valve. While this valve can also withstand an internal positive pressure to 500 kPa (5 bar, 72 psi), the VT Valved NMR Tube series is intended principally for vacuum work. When pressurizing internally (by heating the NMR tube, for instance), the valve must be fully closed, so that the female vacuum adapter joint (the short glass tube that slips over the top of the PTFE valve stem, sealing against the upper o-rings) cannot be used to apply or be exposed to a positive pressure.

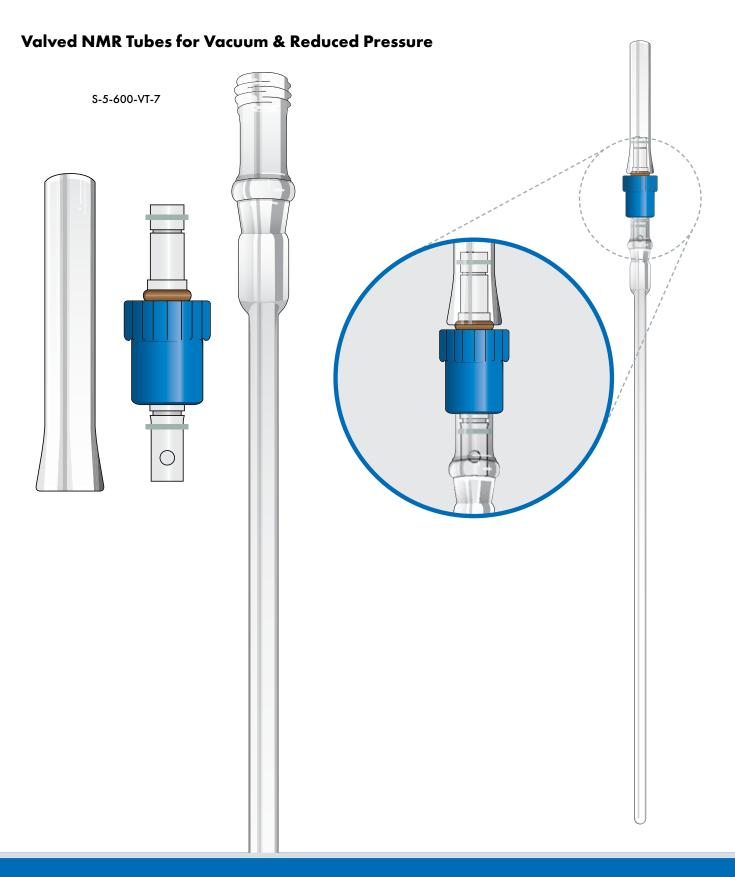
The adjoining tables present a selection of 3 and 5 mm O.D. NMR tubes joined to the VT style valves. However, other tube diameters, lengths, additional MHz ratings and tube materials (such as quartz) are available. Please feel free to request a quote on your custom requirements, as we are continually striving to provide the utmost service and satisfaction to our customers!

5mm Valved NMR Tubes for Vacuum & Reduced Pressure

Item No.	MHz	Length (mm)	I.D. mm (Volume µL/cm)
S-5-500-VT-7	500	178	4.20 (138)
S-5-500-VT-8	500	203	4.20 (138)
S-5-600-VT-7	600	178	4.20 (138)
S-5-600-VT-8	600	203	4.20 (138)

3mm Valved NMR Tubes for Vacuum & Reduced Pressure

Item No.	MHz	Length (mm)	I.D. mm (Volume μL/cm)
S-3-500-VT-7	500	1 <i>7</i> 8	2.41 (46)
S-3-500-VT-8	500	203	2.41 (46)
S-3-600-VT-7	600	178	2.41 (46)
S-3-600-VT-8	600	203	2.41 (46)



Intermediate Pressure Valved NMR Sample Tubes

Norell, Inc. is pleased to announce the introduction of a new NMR sample tube product line, featuring a glass/PTFE pressure valve permanently joined to your choice of a wide selection of available NMR sample tubes.

*This valve incorporates an advanced seal design that is superior to alternative valves currently available from other manufacturers. A fluoroelastomer o-ring imparts resilience and a high degree of chemical resistance. A PTFE sheath, forming the primary seal, completely covers the fluoroelastomer o-ring, creating the ultimate barrier against aggressive, reactive substances while providing a totally inert surface.

These pressure tubes facilitate experiments requiring conditions such as pressurized inert atmosphere blanketing, addition of reactive gaseous reagents under pressure, containment of low boiling point solvents or samples at elevated temperatures, and so on.

We recommend that the maximum operating pressure should be limited to 600 kPa (6 bar, 87 psi) when using a thin wall pressure tube, up to 1200 kPa (12 bar, 175 psi) if using a heavy wall pressure tube. (Please see accompanying table for complete details).

Cautionary Note: Glass can be an unpredictable material, especially if it has been scratched or

subjected to rough handling. As such, EXTREME CAUTION should be exercised when using glass at elevated pressure or temperature, because it has the potential to fail suddenly and catastrophically. Therefore, anyone attempting to use glass components, such as NMR sample tubes at elevated or reduced pressures and/or temperatures should ensure that adequate personal protection, such as explosion shields, full face coverage shields, heavy gloves, etc., are employed to protect oneself against flying glass fragments if a glass component fails explosively.

The valve accepts 1/16 inch O.D. PTFE tubing, a common laboratory instrumentation pressure line. The required components, a 1/16 inch ferrule and matching compression nut, are included with the valve assembly. The valve easily and quickly connects and disconnects by means of the single compression nut.

All components of the valved pressure tube consist of either glass or polymer, as described in more detail below, allowing safe use in high magnetic field environments.

The sample tube portion, manufactured from ASTM Type 1 Class A glass (Pyrex[®] or an equivalent) tolerates a maximum temperature of about 230°C, and resists sudden temperature changes, or thermal shock, very well without breakage, but sudden temperature changes should be restricted to a range of 120°C or less.

Intermediate Pressure Valved NMR Sample Tubes (Cont.)

The pressure valve portion possesses superior chemical and corrosion resistance. The glass shell, also formed from ASTM Type 1 Class A glass, matches that of the sample tube, thereby minimizing breakage of the joint caused by internal strain or thermal shock.

The valve stem, composed of PTFE fluoropolymer (polytetrafluoroethylene) is completely inert and resists virtually all solvents, reactive chemicals and reagents, and deterioration induced by corrosive conditions.

The ferrule, or sealing nut (included with the valve), used to seal the pressure supply tubing to the valve, also displays excellent corrosion and chemical resistance. Constructed from ETFE (ethylenetetrafluoroethylene) fluoropolymer, this material combines excellent mechanical properties, such as toughness, high impact strength, long flex life, medium stiffness and good abrasion resistance with nearly the same level of chemical resistance shown by the fully fluorinated polymers such as PTFE.

The compression nut (also included with the valve) is machined from PEEK (polyether ether ketone). This material is an advanced, high-performance polymer having excellent mechanical properties, ensuring long life and reliable performance throughout numerous connecting and disconnecting operations. It is a very hard material, with a very high degree of tensile strength, stiffness and dimensional stability, along with excellent chemical resistance.



Intermediate Pressure Valved NMR Sample Tubes (Cont.)

5mm Intermediate Pressure Valved NMR Tubes


Item No.	MHz			Recomme Opera	ended M ting Pre		
					kPa	bar	psi
S-5-500-IPV-7	500	1 <i>7</i> 8	4.20 (138)	thin	600	6	87
S-5-500-MW-IPV-7	500	178	3.43 (92)	medium	900	9	130
S-5-500-HW-IPV-7	500	178	2.20 (38)	heavy	1200	12	1 <i>7</i> 5
S-5-500-IPV-8	500	203	4.20 (138)	thin	600	6	87
S-5-500-MW-IPV-8	500	203	3.43 (92)	medium	900	9	130
S-5-500-HW-IPV-8	500	203	2.20 (38)	heavy	1200	12	175
S-5-600-IPV-7	600	178	4.20 (138)	thin	600	6	87
S-5-600-MW-IPV-7	600	178	3.43 (92)	medium	900	9	130
S-5-600-HW-IPV-7	600	178	2.20 (38)	heavy	1200	12	175
S-5-600-IPV-8	600	203	4.20 (138)	thin	600	6	87
S-5-600-MW-IPV-8	600	203	3.43 (92)	medium	900	9	130
S-5-600-HW-IPV-8	600	203	2.20 (38)	heavy	1200	12	175

3mm Intermediate Pressure Valved NMR Tubes

Item No.	MHz	Tube Length (mm)	I.D. mm Tube R (Volume µL/cm) Wall		Recommo	ended Mo ating Pres	
		(11111)			kPa	bar	psi
S-3-500-IPV-7	500	1 <i>7</i> 8	2.41 (46)	thin	860	8.6	125
S-3-500-IPV-8	500	203	2.41 (46)	thin	860	8.6	125
S-3-600-IPV-7	600	178	2.41 (46)	thin	860	8.6	125
S-3-600-IPV-8	600	203	2.41 (46)	thin	860	8.6	125



Intermediate Pressure Valved NMR Sample Tubes (Cont.)



EXTREME SERIES High Pressure Valved NMR Sample Tubes

Norell, Inc. is delighted to present the Extreme Series line of High Pressure Valved NMR Sample Tubes. The Extreme Series remains similar in function, use and pressure capability to the traditional High Pressure Valved NMR Sample Tubes, but the PTFE fluoropolymer valve plug has been upgraded and improved by changes to the design of the o-ring seal.

The Extreme Series line consists of two categories: Level 1 and Level 3. Both levels incorporate a certain higher degree of valve seal integrity to guard against leakage or pressure loss due to o-ring failure caused by wear or other physical damage, and / or deterioration or damage caused by chemical exposure.



Base Protection: Level 1

Level 1 includes an additional standard fluoroelastomer o-ring seal to augment the existing fluoroelastomer o-ring, thus providing a secondary, backup o-ring if the primary one leaks or fails because of wear or physical damage.



Ultimate Protection: Level 3

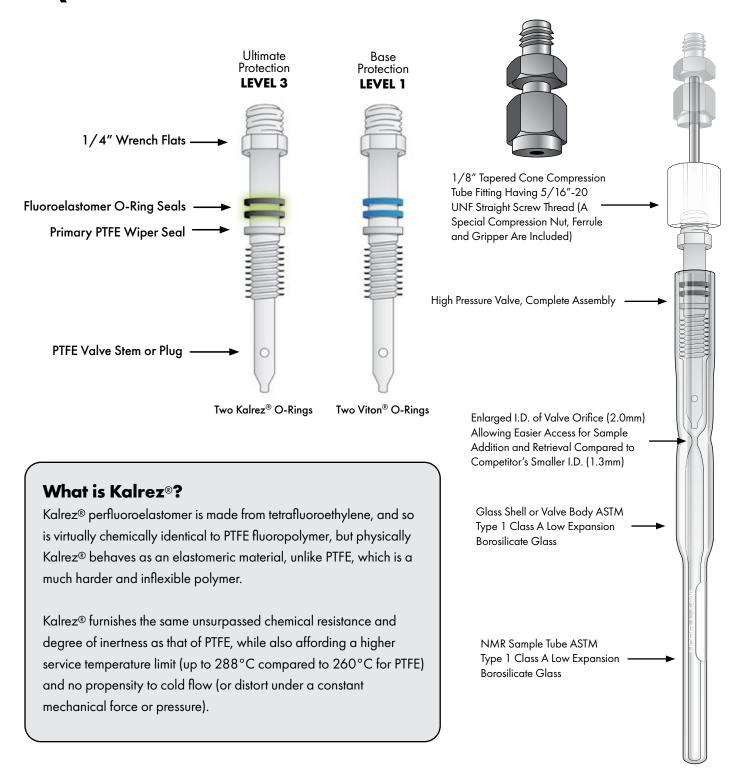
Level 3 incorporates additional chemical and solvent resistance over Level 1 and the traditional High Pressure Valved NMR Sample tubes, by the substitution of Kalrez® perfluoroelastomer o-ring(s) in place of the standard fluoroelastomer o-rings.

Kalrez® perfluoroelastomer o-rings offer the ultimate level of physical and chemical resistance with the inclusion of a secondary, backup o-ring.

Kalrez® perfluoroelastomer is made from tetrafluoroethylene, and so is virtually chemically identical to PTFE fluoropolymer, but physically Kalrez® behaves as an elastomeric material, unlike PTFE, which is a much harder and inflexible polymer.

Kalrez® furnishes the same unsurpassed chemical resistance and degree of inertness as that of PTFE, while also affording a higher service temperature limit (up to 288°C compared to 260°C for PTFE) and no propensity to cold flow (or distort under a constant mechanical force or pressure).

EXTREME SERIES High Pressure Valved NMR Sample Tubes



EXTREME SERIES

High Pressure Valved NMR Sample Tubes

3mm Extreme Series Level 1

Item No.	MHz	Tube Length	I.D. mm (Volume µL/cm)	Tube Wall	Recommended Maximum Operating Pressure		
		(mm)			kPa	bar	psi
S-3-500-EX1-HPV-7	500	178	2.41 (46)	thin	960	9.6	140
S-3-500-EX1-HPV-8	500	203	2.41 (46)	thin	960	9.6	140
S-3-600-EX1-HPV-7	600	178	2.41 (46)	thin	960	9.6	140
S-3-600-EX1-HPV-8	600	203	2.41 (46)	thin	960	9.6	140



5mm Extreme Series Level 1

Item No.	MHz	Tube Length	I.D. mm (Volume µL/cm)	Tube Wall	Recomme Opera	ended Mo Iting Pres	
		(mm)			kPa	bar	psi
S-5-500-EX1-HPV-7	500	178	4.20 (138)	thin	700	7	100
S-5-500-MW-EX1-HPV-7	500	178	3.43 (92)	medium	1050	10.5	150
S-5-500-HW-EX1-HPV-7	500	178	2.20 (38)	heavy	1400	14	200
S-5-500-EX1-HPV-8	500	203	4.20 (138)	thin	700	7	100
S-5-500-MW-EX1-HPV-8	500	203	3.43 (92)	medium	1050	10.5	150
S-5-500-HW-EX1-HPV-8	500	203	2.20 (38)	heavy	1400	14	200
S-5-600-EX1-HPV-7	600	178	4.20 (138)	thin	700	7	100
S-5-600-MW-EX1-HPV-7	600	178	3.43 (92)	medium	1050	10.5	150
S-5-600-HW-EX1-HPV-7	600	178	2.20 (38)	heavy	1400	14	200
S-5-600-EX1-HPV-8	600	203	4.20 (138)	thin	700	7	100
S-5-600-MW-EX1-HPV-8	600	203	3.43 (92)	medium	1050	10.5	150
S-5-800-EX1-HPV-7	800	203	2.20 (38)	heavy	1400	14	200
S-5-800-EX1-HPV-7	800	178	4.20 (138)	thin	700	7	100
S-5-800-MW-EX1-HPV-7	800	178	3.43 (92)	medium	1050	10.5	150
S-5-800-HW-EX1-HPV-7	800	178	2.20 (38)	heavy	1400	14	200
S-5-800-EX1-HPV-8	800	203	4.20 (138)	thin	700	7	100
S-5-800-MW-EX1-HPV-8	800	203	3.43 (92)	medium	1050	10.5	150
S-5-800-HW-EX1-HPV-8	800	203	2.20 (38)	heavy	1400	14	200

EXTREME SERIES

High Pressure Valved NMR Sample Tubes

3mm Extreme Series Level 3

Item No.	MHz	Tube Length	I.D. mm (Volume µL/cm)	Tube Wall	Recommended Maximum Operating Pressure		
		(mm)			kPa	bar	psi
S-3-500-EX3-HPV-7	500	178	2.41 (46)	thin	960	9.6	140
S-3-500-EX3-HPV-8	500	203	2.41 (46)	thin	960	9.6	140
S-3-600-EX3-HPV-7	600	178	2.41 (46)	thin	960	9.6	140
S-3-600-EX3-HPV-8	600	203	2.41 (46)	thin	960	9.6	140



5mm Extreme Series Level 3

Item No.	MHz	Tube Length	I.D. mm (Volume µL/cm)	Tube Wall	Recomme	ended Mo	
		(mm)	(*********		kPa	bar	psi
S-5-500-EX3-HPV-7	500	1 <i>7</i> 8	4.20 (138)	thin	700	7	100
S-5-500-MW-EX3-HPV-7	500	178	3.43 (92)	medium	1050	10.5	150
S-5-500-HW-EX3-HPV-7	500	178	2.20 (38)	heavy	1400	14	200
S-5-500-EX3-HPV-8	500	203	4.20 (138)	thin	700	7	100
S-5-500-MW-EX3-HPV-8	500	203	3.43 (92)	medium	1050	10.5	150
S-5-500-HW-EX3-HPV-8	500	203	2.20 (38)	heavy	1400	14	200
S-5-600-EX3-HPV-7	600	178	4.20 (138)	thin	700	7	100
S-5-600-MW-EX3-HPV-7	600	178	3.43 (92)	medium	1050	10.5	150
S-5-600-HW-EX3-HPV-7	600	178	2.20 (38)	heavy	1400	14	200
S-5-600-EX3-HPV-8	600	203	4.20 (138)	thin	700	7	100
S-5-600-MW-EX3-HPV-8	600	203	3.43 (92)	medium	1050	10.5	150
S-5-600-HW-EX3-HPV-8	600	203	2.20 (38)	heavy	1400	14	200
S-5-800-EX3-HPV-7	800	178	4.20 (138)	thin	700	7	100
S-5-800-MW-EX3-HPV-7	800	178	3.43 (92)	medium	1050	10.5	150
S-5-800-HW-EX3-HPV-7	800	178	2.20 (38)	heavy	1400	14	200
S-5-800-EX3-HPV-8	800	203	4.20 (138)	thin	700	7	100
S-5-800-MW-EX3-HPV-8	800	203	3.43 (92)	medium	1050	10.5	150
S-5-800-HW-EX3-HPV-8	800	203	2.20 (38)	heavy	1400	14	200

Accessories for High Pressure Valved NMR Sample Tubes

Item Number	Description
HPV-1/8X1/8-UNION	Optional Union Adapter, Type 316 Stainless Steel, for 1/8" metallic double ferrule line termination
HPV-1/4-WRENCH	Wrench, ¼" double open-end, 15° and 75° angled openings, forged steel





Screw-Cap NMR Sample Tubes

Convenient screw cap access with the security of a fluoropolymer seal. Supplied with open top cap & fluoropolymer / silicone septum for quick and clean access with a 22 gauge standard point needle.

Item No.	MHz	Length (in)
S-5-500-SC-7	500	7
S-5-500-SC-8	500	8
S-5-600-SC-7	600	7
S-5-600-SC-8	600	8

Screw Cap NMR Tube Caps

Supplied with a fluoropolymer backed silicone septum for clean, easy access with a 22 gauge standard point needle. Available with solid screw cap and no septum.

Item No.	Description	Thread	Packed In Lots Of
S-5-SC	5mm Screw Cap Tube Cap With Septum	8-425	12
S-5-SSC	Solid 5mm Screw Cap Tube Cap No Septum	8-425	12



Bruker Microbore NMR Sample Tubes

New ultra-precision NMR tubes for Bruker's microprobes offer complete reliability and reproducibility over other brands. Features include a selection of smaller diameter lower stems, shown in the accompanying table, mounted on a high-precision 800 MHz rated 5mm Select Series™ NMR tube that performs perfectly even under severe temperature gradients. Data integrity is completely assured thanks to our high quality manufacturing standards.



BMT-S-5-800-8

Item No.	Stem O.D. (mm)	Stem I.D. (mm)	Stem Length (mm)	Overall Length (mm)	Capillary Volume (µl)
BMT-S-5-800-8-W/1.0mm Stem	1.0 ± 0.025	0.58 ± 0.013	50	203	13
BMT-S-5-800-8-W/1.7mm Stem	1.7 ± 0.025	1.3 ± 0.013	50	203	65
BMT-S-5-800-8-W/2.0mm Stem	2.0 ± 0.025	1.6 ± 0.013	50	203	100
BMT-S-5-800-8-W/2.5mm Stem	2.5 ± 0.025	2.1 ± 0.013	50	203	175
BMT-S-5-800-8-W/3.0mm Stem	3.0 ± 0.025	2.41 ± 0.013	50	203	215

High-Throughput NMR Sample Tubes

Recommended for use with our Optimizer Inserts™ (pages 48, 49)

Ideal for reducing salt effects when running buffered solutions for bio-samples. Only Norell can satisfy the many customer requests for a high-throughput NMR tube that features both high-precision, as required in today's high-field spectrometers, and economy in price. Made from ASTM Type 1 Class A borosilicate glass for reproducibility and durability. Specially esigned for one-time use for routine NMR, our high-precision NMR tubes will outperform more expensive competitor brands. See for yourself. Available in packs of 25.



S-3-HT

Item No.	O.D. (mm)	I.D. (mm)	Concentricity (mm)	Camber ± (mm)	Length (mm)	Packed In Lots Of
S-3-HT-7	2.99 ± 0.030	2.41 ± 0.030	0.011	0.040	178	25
S-3-HT-8	2.99 ± 0.030	2.41 ± 0.030	0.011	0.040	203	25
S-4-HT-7	3.99 ± 0.030	3.20 ± 0.030	0.011	0.040	178	25
S-4-HT-8	3.99 ± 0.030	3.20 ± 0.030	0.011	0.040	203	25
S-4.25-HT-7	4.24 ± 0.030	3.34 ± 0.030	0.011	0.040	178	25
S-4.25-HT-8	4.24 ± 0.030	3.34 ± 0.030	0.011	0.040	203	25

Amberized NMR Sample Tubes

Amberized NMR tubes offer photosensitive materials protection from visible and ultraviolet radiation. Typical optical transmittance values at 650nm to 300nm range from 0% to 50% (this region includes the visible spectrum). From 300nm to 190nm, in the UV region, the optical transmittance is virtually 0%, due primarily to the intrinsic opacity of glass to UV radiation.

Most borosilicate glass NMR tubes can be amberized, including all those from 3mm to 10mm O.D within our Select SeriesTM or Standard SeriesTM product lines. In addition, special purpose NMR tubes, such as valved tubes (having vacuum & reduced pressure, intermediate pressure or high pressure valve assemblies), screw-cap, constricted and medium or heavy wall NMR tubes amberize readily.

The coloration produced within the glass through the high temperature amberizing process arises from an exchange of metal atoms in the glass structure, resulting in a strong, permanent tint unaffected by exposure to chemicals or solvents and physical abrasion. Strongly heating amberized glass during subsequent glassblowing or forming operations can, however, greatly weaken or destroy the amber color.

Unlike borosilicate glass NMR tubes, however, quartz NMR and EPR tubes consist of pure silica, and so cannot be amberized, because quartz contains none of the readily displaced metallic elements normally added when manufacturing glass from silica sand.

Ordering Information

To order an item to be amberized, please state "Amberized" after the desired Item Number or in the product description. Please note that amberizing will incur an additional charge.

Constricted NMR Sample Tubes

Constricted NMR tubes offer a convenient way to seal your sample from air or other contaminants. Simply heat the constricted portion using a suitable heat source (e.g. a small butane torch) then gently twist and pull on the open end to seal. Also allows samples to be stored under vacuum or inert gas. (Please note: constricted tubes are specified and ordered by the required finished length, as shown in the table below, and are measured from the tube bottom to the center of the constriction.)

OD of NMR Tube (mm)	ID at Constriction (mm)	Finished Length (After Sealing, mm)	Overall Length (Before Sealing, mm)
3 – 10	1.5 – 2.0	178 nominal	203 ± 2.0
3 – 10	1.5 – 2.0	203 nominal	228 ± 2.0

Constricted



Amberized



Special Purpose Sample Tubes

Heavy Wall NMR Sample Tubes

Heavy wall (1.4 mm) NMR tubes offer the ultimate protection from breakage, either through rapid changes in temperature or pressure, or from mishandling. Recommended for use with hazardous or radioactive samples, where sample containment is critical. Available either constricted and/or amberized.

Item No.	MHz	O.D. (mm)	I.D. (mm)	Wall (mm)	Length (mm)	Packed In Lots of
S-5-500-HW-7	up to 500	4.97 ± 0.013	2.20 ± 0.025	1.4	178	5
S-5-500-HW-8	up to 500	4.97 ± 0.013	2.20 ± 0.025	1.4	203	5
S-5-500-HW-9	up to 500	4.97 ± 0.013	2.20 ± 0.025	1.4	228.6	5

S-5-500-HW-7



Medium Wall NMR Sample Tubes

Medium wall (0.8 mm) NMR tubes offer a considerable increase in the margin of safety against breakage while keeping 65% of the sample volume. Can be used for student use or in auto-sampling systems. Available either constricted and/or amberized.

Item No.	MHz	O.D. (mm)	I.D. (mm)	Wall (mm)	Length (mm)	Packed In Lots of
S-5-500-MW-7	up to 500	4.97 ± 0.013	3.43 ± 0.025	0.8	178	5
S-5-500-MW-8	up to 500	4.97 ± 0.013	3.43 ± 0.025	0.8	203	5
S-5-500-MW-9	up to 500	4.97 ± 0.013	3.43 ± 0.025	0.8	228.6	5

S-5-500-MW-7



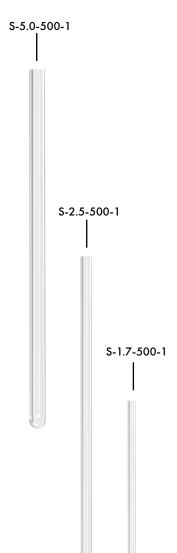
Special Purpose Sample Tubes

Bruker MATCH™ System NMR Sample Tubes

We have recently introduced a new line of ultra-precision machined NMR tubes specifically made for the Bruker MATCHTM System. Featured are eight different tube sizes you can choose from, depending on sample volume. For added convenience, we have color-coded caps to match tube sizes.

*Recommended sample volumes by Bruker Biospin™. Use 3.0mm to 5.0mm OD tubes for 5mm RT probe, and 1.0mm to 3mm OD tubes for 3mm Cryo-Probe. 1.0mm size not recommended for dedicated 1mm Bruker Probe.

Item No.	O.D. (mm)	I.D. (mm)	Length (mm)	Sample Volume (µl)*	Packed In Lots of
S-1.0-500-1	1.00 +0.010 -0.025	0.58 ± 0.010	100mm	12	5
S-1-0.73-500-1	1.00 +0.010 -0.025	0.73 ± 0.010	100mm	19	5
S-1.7-500-1	1.70 +0.010 -0.025	1.30 ± 0.010	100mm	45	5
S-2.0-500-1	2.00 +0.010 -0.025	1.60 ± 0.010	100mm	70	5
S-2.5-500-1	2.50 +0.010 -0.025	2.10 ± 0.010	100mm	120	5
S-3.0-500-1	2.99 +0.010 -0.025	2.41 ± 0.010	100mm	160	5
S-4.0-500-1	3.99 +0.010 -0.025	3.20 ± 0.010	100mm	310	5
S-4.25-500-1	4.25 +0.010 -0.025	3.43 ± 0.010	100mm	370	5
S-5.0-500-1	4.97 +0.010 -0.025	4.20 ± 0.010	100mm	490	5



Special Purpose Sample Tubes

Tapered Fluoropolymer Caps for Bruker MATCH™ Tubes

The Bruker MATCH™ tube caps, specially machined from PTFE fluoropolymer, are color coded by tube size, and correspond to the color of the tube clamp in the MATCH™ Insert Assembly, allowing quick identification of matching components.

The MATCH™ tube cap incorporates a slightly tapered inner diameter. Initially, the cap aligns and pushes easily onto the tube. It then becomes progressively tighter as the tube reaches full depth within the cap, creating a positive seal to preserve volatile sample solutions throughout short or long term storage.

The accompanying table includes caps for all current MATCH™ tube sizes, as well as for the 1.0mm OD size contained in older MATCH™ Tube Kits.

Cap Item No.	Tube Item No.	Color	Packed In Lots of
TCM 100	S-1.0-500-1	Black	5
TCM 170	S-1.7-500-1	Natural	5
TCM200	S-2.0-500-1	Yellow	5
TCM250	S-2.5-500-1	Red	5
TCM300	S-3.0-500-1	Green	5
TCM400	S-4.0-500-1	Blue	5
TCM425	S-4.25-500-1	Natural	5
TCM500	S-5.0-500-1	Black	5



Tapered Fluoropolymer Caps

Thin-Wall Transparent Fluoropolymer FEP Tubing

Our thin-wall transparent fluoropolymer FEP tubing is manufactured from special virgin grade DuPont thermoplastic FEP fluoropolymer. Unlike PTFE tubing, this material can be heat sealed. This property offers extremely large possibilities for packaging and/or storage of samples (corrosives, liquids, solids, etc.). Our fluoropolymer tubing can also be used where snug and tight fit over glass or metal tubing is required. Sold in sections of 305mm (12") long. There are 4 sections contained in each package. The number after "TWT" indicates i.d. size in mm. (For example, TWT-5 has an inside diameter of 5 mm).

Item No.	O.D. (mm)	I.D. (mm)	Length (mm)	Packed In Lots Of
TWT-3	3.52	3	305	4
TWT-4	4.91	4	305	4
TWT-5	5.60	5	305	4
TWT-6	6.55	6	305	4
TWT-7	7.68	7	305	4
TWT-8	8.54	8	305	4
TWT-9	9.55	9	305	4
TWT-10	10.63	10	305	4
TWT-12	12.78	12	305	4
TWT-312	(3-12mm ins	ide diameter)*	305	1 set



^{*} This package contains 1 of each size 3mm through 12mm (9tubes)

PTFE Tubing (PolyTetraFluoroEthylene)

If your temperature requirements range up to 500° F (260° C), PTFE Tubing (PolyTetraFluoroEthylene) is the recommended choice. It resists "melt-off" by soldering irons when making terminations. Because of its excellent dielectric properties, it is widely used in electronics and electrical service. Another key advantage of PTFE Tubing is its non-stick properities that allow the transport of materials with minimal fluid resistance. Please do be aware, however, that PTFE reacts with fluorine, molten sodium hydroxide and molten alkali metals.

We have a full line of extruded PTFE Tubing used for protecting wiring or transporting fluids in critical applications. PTFE Tubing comes in various configurations as well as custom designs. PTFE Tubing outperforms glass and graphite by its inherent superior chemical resistivity and low coefficient of friction, making it an ideal material for fluid transfers. PTFE Tubing can be used with virtually all industrial solvents, chemicals, and corrosive materials, and can be used in processes at elevated temperatures. It can be steam sterilized without effecting its physical properties, such as surface hardness, elongation, flex life or deformation under load. PTFE Tubing is normally translucent white in color, however, the degree of whiteness varies from lot to lot, and with dimensional wall thickness. Colored PTFE tubing is also available and is generally used to simplify tube routing during system installations.

PTFE Fractional Sizes

O.D. (in)	I.D. (in)	Wall (in)	Nominal O.D.	O.D. Tolerance (in)	Wall Tolerance (in)	Working Pressure PSIG (bar)	Burst Pressure PSIG (bar)	Minimum Bend Radius (in)
1/8	1/16	0.031	0.125	+/- 0.004	+/- 0.003	300 (21)	1500 (103)	1/2
3/16	1/8	0.031	0.188	+/- 0.005	+/- 0.003	192 (13)	961 (66)	1/2
1/4	3/16	0.031	0.25	+/- 0.005	+/- 0.003	140 (9.7)	700 (48)	1
1/4	5/32	0.047	0.25	+/- 0.005	+/- 0.003	219 (15)	1095 (75)	3/4
1/4	1/8	0.062	0.25	+/- 0.005	+/- 0.003	300 (21)	1500 (103)	1/2
5/16	1/4	0.031	0.313	+/- 0.005	+/- 0.003	110 (7.6)	549 (38)	3/4
5/16	3/16	0.062	0.313	+/- 0.005	+/- 0.003	235 (16)	11 <i>7</i> 6 (81)	1/2
3/8	5/16	0.031	0.375	+/- 0.005	+/- 0.003	90 (6.2)	450 (31)	2-1/2
3/8	1/4	0.062	0.375	+/- 0.005	+/- 0.003	192 (13)	962 (66)	1
1/2	7/16	0.031	0.5	+/- 0.006	+/- 0.003	66 (4.6)	332 (23)	4
1/2	3/8	0.062	0.5	+/- 0.006	+/- 0.003	140 (9.7)	700 (48)	2

PVDF Tubing (Polyvinylidene Fluoride)

PVDF Tubing (Polyvinylidene Fluoride) is an abrasion resistant fluoropolymer suitable for use in applications requiring chemical resistance with low permeability. PVDF Tubing is often referred to by its trade name, KYNAR®, and is designed prmarily for applications requiring excellent chemical resistance, high levels of purity and superior mechanical properties. PVDF Tubing is often used as a lining or protective barrier in chemical industry applications and is just as useful in ultra pure water systems and ground water monitoring.

PVDF Industrial Wall Fractional Sizes

O.D. (in)	I.D. (in)	Wall (in)	Nomi- nal O.D.	O.D. Tolerance (in)	Wall Tolerance (in)	Working Pressure PSIG (bar)	Burst Pressure PSIG (bar)	Minimum Bend Radius (in)
1/8	1/16	0.031	0.125	+/- 0.004	+/- 0.003	600 (41)	3000 (207)	1/2
3/16	1/8	0.031	0.188	+/- 0.005	+/- 0.003	385 (27)	1923 (133)	1/2
1/4	3/16	0.031	0.25	+/- 0.005	+/- 0.003	280 (19)	1400 (97)	1
5/16	1/4	0.031	0.312	+/- 0.005	+/- 0.003	220 (15)	1098 (76)	1-3/4
3/8	5/16	0.031	0.375	+/- 0.005	+/- 0.003	180 (12)	902 (62)	2-1/2

PVDF Heavy Wall Fractional Sizes

O.D. (in)	I.D. (in)	Wall (in)	Nomi- nal O.D.	O.D. Tolerance (in)	Wall Tolerance (in)	Working Pressure PSIG (bar)	Burst Pressure PSIG (bar)	Minimum Bend Radius (in)
1/4	5/32	0.047	0.25	+/- 0.005	+/- 0.003	438 (30)	2191 (151)	3/4
1/4	1/8	0.062	0.25	+/- 0.005	+/- 0.003	600 (41)	3000 (207)	1/2
3/8	1/4	0.062	0.375	+/- 0.005	+/- 0.003	385 (27)	1923 (133)	3/4
1/2	3/8	0.062	0.5	+/- 0.005	+/- 0.003	280 (19)	1400 (97)	2-1/2
5/8	1/2	0.062	0.625	+/- 0.006	+/- 0.003	220 (15)	1098 (76)	3
3/4	5/8	0.062	0.75	+/- 0.006	+/- 0.003	180 (12)	902 (62)	6
1	7/8	0.062	1	+/- 0.010	+/- 0.003	133 (9)	664 (46)	16

PVDF Tubing Offers:

- Excellent abrasion resistance
- Excellent resistance to creep and fatigue
- Low permeability
- Good chemical resistance
- Excellent thermal stability
- Excellent radiation resistance
- Excellent resistance to cut-through

PVDF Tubing Applications:

Aerospace & Transportation Technology, Electronics, Components & Insulators, Chemical & Pharmaceutical Manufacturing, Food Processing, Environmental Sciences, Air Sampling, Fluid Transfer Devices and Water Processing Systems.

PVDF Metric Sizes

O.D. (mm)	I.D. (mm)	O.D./I.D. Tolerance (mm)	O.D. (in)	I.D. (in)	O.D./I.D. Tolerance (mm)	Working Pressure PSIG (bar)	Burst Pressure PSIG (bar)	Minimum Bend Radius (in)
4	2	+/- 0.11	0.157	0.078	+/- 0.004	600 (41)	3000 (207)	1/2
6	4	+/- 0.13	0.236	0.157	+/- 0.005	385 (27)	1923 (133)	1/2
8	6	+/- 0.13	0.315	0.236	+/- 0.005	280 (19)	1400 (97)	1-3/4
10	8	+/- 0.13	0.393	0.315	+/- 0.005	220 (15)	1098 (76)	2-1/2
12	10	+/- 0.15	0.472	0.393	+/- 0.006	180 (12)	902 (62)	3-1/2

FEP Tubing (Fluorinated Ethylene Propylene)

FEP Tubing (Fluorinated Ethylene Propylene) is the preferred material in production of small diameter tubing of continuous lengths. While some temperature resistance is sacrificed with FEP (to 400° F), its chemical and dielectric properties are similar to those of PTFE. FEP tubing is a clear tubing that is an economical choice for applications requiring chemical resistance and a broad temperature exposure. FEP Tubing offers excellent clarity which makes it ideal for sight glass/flow monitoring applications. FEP Tubing has a slightly higher coefficient of friction, lower continuous service temperature, and is more transparent then PTFE. FEP Tubing also has better gas and vapor permeability properties and excellent UV transmission ratings.

FEP Tubing comes in a wide range of standard sizes and custom sizes are available upon request. FEP Tubing is also vailable in coiled tubing that can be ordered in various sizes, lengths, special sizes and colors to meet your needs.

FEP Tubing Offers:

- Chemically inert to most industrial chemicals and solvents
- Non-flammable
- Available in coiled, convoluted and heat-shrink construction
- High thermal stability

FEP Tubing Applications:

- Aerospace & Transportation Technology
- Electronics
- Components & Insulators
- Chemical & Pharmaceutical Manufacturing
- Food Processing
- Environmental Sciences
- Air Sampling
- Fluid Transfer Devices and Water Processing Systems

FEP Fractional Sizes

O.D. (in)	I.D. (in)	Wall (in)	Nominal O.D.	O.D. Tolerance (in)	Wall Tolerance (in)	Working Pressure PSIG (bar)	Burst Pressure PSIG (bar)	Minimum Bend Radius (in)
3/32	1/32	0.031	0.094	+/- 0.004	+/- 0.003	480 (33)	2400(165)	1/2
1/8	1/16	0.031	0.125	+/- 0.004	+/- 0.003	360 (25)	1800 (124)	1/2
5/32	3/32	0.031	0.157	+/- 0.005	+/- 0.003	282 (19)	1412 (97)	1/2
3/16	1/8	0.031	0.188	+/- 0.005	+/- 0.003	231 (16)	1154 (80)	1/2
3/16	1/16	0.062	0.188	+/- 0.005	+/- 0.003	480 (33)	2400 (165)	1/2
1/4	3/16	0.031	0.250	+/- 0.005	+/- 0.003	168 (11.6)	840 (58)	1
1/4	5/32	0.047	0.250	+/- 0.005	+/- 0.003	263 (18)	1315 (91)	3/4
1/4	1/8	0.062	0.250	+/- 0.005	+/- 0.003	360 (24.8)	1800 (124)	1/2
5/16	1/4	0.031	0.313	+/- 0.005	+/- 0.003	132 (9.1)	359 (24.8)	3/4
5/16	3/16	0.062	0.313	+/- 0.005	+/- 0.003	282 (19.4)	1412 (97.4)	1/2
3/8	5/16	0.031	0.375	+/- 0.005	+/- 0.003	109 (7.5)	541 (37.3)	2-1/2
3/8	1/4	0.062	0.375	+/- 0.005	+/- 0.003	231 (15.9)	1154 (79.6)	1
7/16	3/8	0.031	0.438	+/- 0.005	+/- 0.003	92 (6.3)	459 (31.6)	8
7/16	5/16	0.062	0.438	+/- 0.005	+/- 0.003	195 (13.4)	973 (67.1)	12
1/2	7/16	0.031	0.500	+/- 0.006	+/- 0.003	80 (5.5)	398 (27.4)	4
1/2	3/8	0.062	0.500	+/- 0.006	+/- 0.003	168 (11.6)	840 (57.9)	2
9/16	1/2	0.031	0.562	+/- 0.006	+/- 0.003	70.3 (4.8)	352 (24.3)	4-1/2
5/8	9/16	0.031	0.625	+/- 0.006	+/- 0.003	63 (4.3)	315 (21.7)	5-1/2
5/8	1/2	0.062	0.625	+/- 0.006	+/- 0.003	132 (9.1)	659 (45.4)	3
11/16	5/8	0.031	0.688	+/- 0.006	+/- 0.003	57 (3.9)	285 (19.7)	4
3/4	11/16	0.031	0.750	+/- 0.006	+/- 0.003	52 (3.6)	260 (17.9)	8
3/4	5/8	0.062	0.750	+/- 0.006	+/- 0.003	108 (7.4)	541 (37.3)	6
7/8	3/4	0.062	0.875	+/- 0.007	+/- 0.003	92 (6.3)	459 (31.6)	12
1	7/8	0.062	1.000	+/- 0.010	+/- 0.003	80 (5.5)	398 (27.4)	16
1.1	1	0.040	1.100	+/- 0.010	+/- 0.004	57 (3.9)	285 (19.7)	
1-1/8	1	0.062	1.125	+/- 0.015	+/- 0.003	70 (4.8)	352 (24.3)	
1-1/4	1-1/8	0.062	1.250	+/- 0.015	+/- 0.004	63 (4.3)	315 (21.7)	
1-3/8	1-1/4	0.040	1.375	+/- 0.015	+/- 0.004	57 (3.9)	285 (19.7)	



PFA Tubing (Perfluoroalkoxy)

PFA Tubing (Perfluoroalkoxy) offers excellent crack and stress resistance and is used when more demanding mechanical characteristics are required. PFA Tubing is the product of choice for applications involving extreme chemical resistance combined with high temperature exposure. PFA Tubing is preferred when additional clarity, flexibility, and a higher continuous service temperature are required. PFA Tubing provides stiffness and long flex-life (up to 500° F) and has all the general properties of PTFE.

In the semiconductor and pharmaceutical industries, PFA HP (High Purity) Tubing is used for fluid handling applications requiring an extremely low level of chemical extractables.

PFA Tubing Offers:

- Higher thermal stability than FEP
- Working temperature of up to 500° F (260° C)
- Non-flammable
- Lower permeability than FEP
- Combines attributes of PTFE and FEP
- Translucent

PFA Tubing Applications:

- Maintains mechanical strength at high temperatures
- Moisture absorption close to zero
- Superior high purity properties
- Availabe in coiled hose and convoluted constructions
- FDA compliant for food contact
- Suitable for use with flare or conventional fittings

PFA Fractional Sizes

O.D. (in)	I.D. (in)	Wall (in)	Nominal O.D. (in)	O.D. Tolerance (in)	Wall Tolerance (in)	Working Pressure PSIG (bar)	Burst Pressure PSIG (bar)	Minimum Bend Radius (in)
3/32	1/32	0.031	0.094	+/- 0.004	+/- 0.003	480 (33)	2400(165)	1/2
1/8	1/16	0.031	0.125	+/- 0.004	+/- 0.003	360 (25)	1800 (124)	1/2
5/32	3/32	0.031	0.157	+/- 0.005	+/- 0.003	282 (19)	1412 (97)	1/2
3/16	1/8	0.031	0.188	+/- 0.005	+/- 0.003	231 (16)	1154 (80)	1/2
3/16	1/16	0.062	0.188	+/- 0.005	+/- 0.003	480 (33)	2400 (165)	1/2
1/4	3/16	0.031	0.250	+/- 0.005	+/- 0.003	168 (11.6)	840 (58)	1
1/4	5/32	0.047	0.250	+/- 0.005	+/- 0.003	263 (18)	1315 (91)	3/4
1/4	1/8	0.062	0.250	+/- 0.005	+/- 0.003	360 (24.8)	1800 (124)	1/2
5/16	1/4	0.031	0.313	+/- 0.005	+/- 0.003	132 (9.1)	359 (24.8)	3/4
5/16	3/16	0.062	0.313	+/- 0.005	+/- 0.003	282 (19.4)	1412 (97.4)	1/2
3/8	5/16	0.031	0.375	+/- 0.005	+/- 0.003	109 (7.5)	541 (37.3)	2-1/2
3/8	1/4	0.062	0.375	+/- 0.005	+/- 0.003	231 (15.9)	1154 (79.6)	1
7/16	3/8	0.031	0.438	+/- 0.005	+/- 0.003	92 (6.3)	459 (31.6)	8
7/16	5/16	0.062	0.438	+/- 0.005	+/- 0.003	195 (13.4)	973 (67.1)	12
1/2	7/16	0.031	0.500	+/- 0.006	+/- 0.003	80 (5.5)	398 (27.4)	4
1/2	3/8	0.062	0.500	+/- 0.006	+/- 0.003	168 (11.6)	840 (57.9)	2
9/16	1/2	0.031	0.562	+/- 0.006	+/- 0.003	70.3 (4.8)	352 (24.3)	4-1/2
5/8	9/16	0.031	0.625	+/- 0.006	+/- 0.003	63 (4.3)	315 (21. <i>7</i>)	5-1/2
5/8	1/2	0.062	0.625	+/- 0.006	+/- 0.003	132 (9.1)	659 (45.4)	3
11/16	5/8	0.031	0.688	+/- 0.006	+/- 0.003	57 (3.9)	285 (19.7)	4
3/4	11/16	0.031	0.750	+/- 0.006	+/- 0.003	52 (3.6)	260 (17.9)	8
3/4	5/8	0.062	0.750	+/- 0.006	+/- 0.003	108 (7.4)	541 (37.3)	6
7/8	3/4	0.062	0.875	+/- 0.007	+/- 0.003	92 (6.3)	459 (31.6)	12
1	7/8	0.062	1.000	+/- 0.010	+/- 0.003	80 (5.5)	398 (27.4)	16
1-1/4	1-1/8	0.062	1.250	+/- 0.015	+/- 0.004	63 (4.3)	315 (21.7)	
1-3/8	1-1/4	0.040	1.375	+/- 0.015	+/- 0.004	57 (3.9)	285 (19.7)	



Hamilton® pH Electrodes for NMR Sample Tubes

For uncompromising quality in precision pH measurements, the Model H-PH-1 combination electrode measures the pH potential against a reference, covering a pH range of 0 to 14. With a stem diameter of only 3mm and a length of 180mm, this pH electrode is ideal for measuring small sample volumes contained within 5mm OD, or larger, NMR tubes, as it requires only 7mm immersion depth for accurate measurements. The electrode includes a standard S7 connector. Additional quantities of electrolyte solutions are sold separately.



pH electrodes do not come with connecting cables. These need to be ordered separately.

Item No.	Description	pH Range	Temp. Range	Frit	Electrolyte
H-PH-1	pH electrode for standard solutions	0-14	0-80 C	Ceramic	3M KCI
H-KCI-1	3M KCI electrolyte for H-PH-1 electrode, 100ml	-	-	-	-
H-KCI-2	3M KCI electrolyte for H-PH-1 electrode, 500ml	-	-	-	-

Hamilton® pH Electrode Meter Connecting Cables

BNC Connectors (USA)	Length (m)	
BNC-1	1	
BNC-3	3	
BNC-5	5	

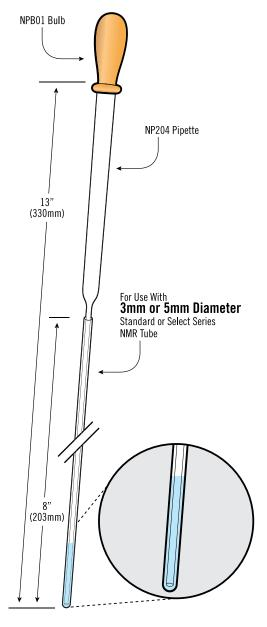
DIN Connectors (EUROPE)	Length (m)
DIN-1	1
DIN-3	3

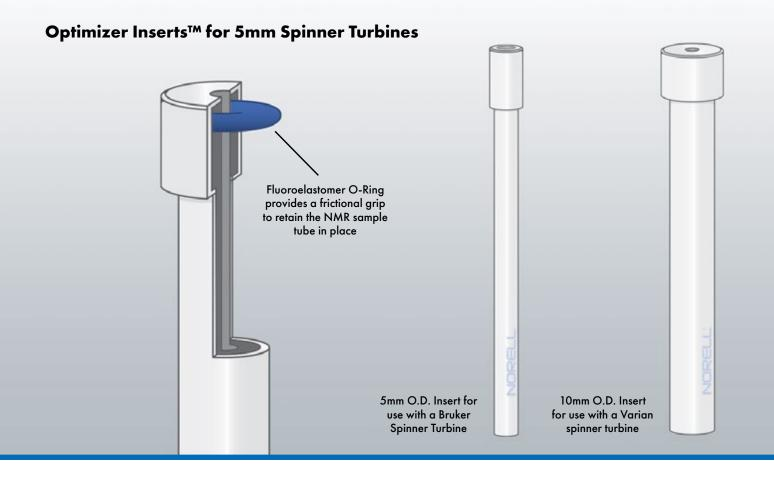


Long Tip Pasteur Pipettes Designed for NMR Tubes

- Our new pipettes display a uniformly drawn tip that can easily access the bottom of our 8" (203mm) long 5mm NMR tubes.
- Manufactured from borosilicate glass that meets the requirements of both the USP (United States Pharmacopeia) Type I specification and the Type I Class B specification for the ASTM E438 standard (formerly known as the American Society for Testing and Materials, now ASTM International). Glass meeting these specifications possesses superior chemical resistance, and is the least reactive glass available, exhibiting a very low level of extractable material which can otherwise contaminate very sensitive or highly purified samples. This type of glass also withstands thermal shock very well because of its comparatively low coefficient of thermal expansion.
- In addition to being ideally suited for use in all 5mm NMR tubes, including our medium wall NMR tubes with walls up to 0.8mm, our pipettes also accommodate our 3mm NMR tubes of 7" (178mm) length with walls up to 0.38mm in our Select Series and Sample Vault Series.
- Our pipettes can contain a total volume of 2.5ml. Because NMR tubes of 5mm diameter and less generally require no more than 1ml sample volume, our pipettes provide ample volume while allowing a margin of safety resulting from the large remaining headspace.
- The uppermost part, or body, of our pipette measures 7mm in outer diameter, permitting use with most rubber bulbs and other pipetting devices commonly stocked in a typical laboratory.

Item No.	Description	Packed In Lots of
NP204	long tip, 8" (203mm) point	100
NPB01	1 ml Rubber Pipette Bulb	12

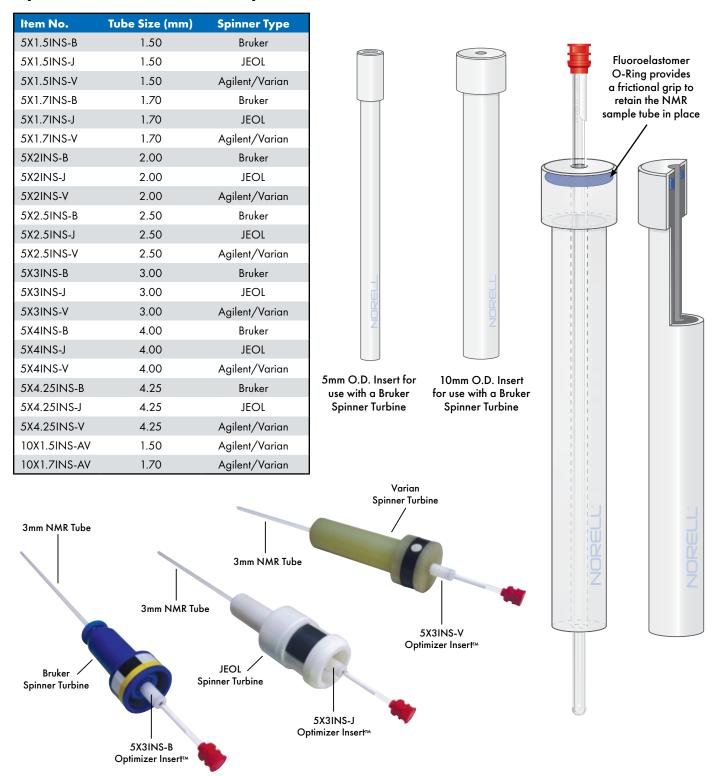




Precision adapter, made from a proprietary formulation of acetal homopolymer resin, holds 1.5mm, 1.7mm, 2.0mm, 2.5mm, 3mm, 4mm or 4.25mm NMR tubes in 5mm spinner turbine. Available for Agilent/Varian, Bruker & Jeol spectrometers. Does not include spinner turbine. U.S. Patent #7,728,593.

- Individual precision adapters hold 1.5mm, 1.7mm, 2.0mm, 2.5mm, 3mm, 4mm or 4.25mm NMR tubes in 5mm spinner turbine
- Suited for method development to optimize sensitivity and resolution of NMR Spectra
- Ideal for analyzing biological samples or buffered solutions with high salt concentration
- Run sample in seven NMR tube sizes to determine optimal sample volume without purchase of new Spinner Turbines
- Available for Agilent/Varian, Bruker and Jeol Spinner Turbines
- Inserts are suitable for near room temperature use from 0° 65°C.

Optimizer Inserts[™] for 5mm Spinner Turbines



High Performance Spinner Turbine Toroids

For your spinner turbine maintenance and repair, Norell, Inc. offers superior, high performance replacement components for the standard o-rings as supplied by the spinner turbine manufacturer. The Norell high-performance components are precision toroids manufactured from fluorosilicone elastomer, an advanced aerospace material having enhanced properties. Fluorosilicone elastomer maintains low temperature flexibility without sacrificing high temperature capability or chemical and solvent resistance as compared to other standard materials of construction. Additionally, fluorosilicone elastomer displays superior resistance to sunlight and ozone degradation, two common causes of failure of other elastomeric materials.

Item No.	Spinner Size (mm)	Spinner Type	Packed In Lots of
HPT5B-2PK	5	Bruker POM RT	2
HPT5B-10PK	5	Bruker POM RT	10
HPT5BC-2PK	5	Bruker Ceramic VT	2
HPT5BC-10PK	5	Bruker Ceramic VT	10
HPT5V-2PK	5	Varian	2
HPT5V-10PK	5	Varian	10
HPT3B-2PK	3	Bruker POM RT	2
HPT3B-10PK	3	Bruker POM RT	10
HPT3V-2PK	3	Varian	2
HPT3V-10PK	3	Varian	10



SB-5 Spinner Brush

The spinner brushes consist of a polyurethane foam tip mounted on a polypropylene plastic handle. The foam tip resists shredding and lint generation. Both the foam tip and handle have excellent chemical and solvent resistance, allowing use with a wide range of common solvents. The brush, having a generous 6 inch length, can easily access the entire length of the inner bore of a Varian style spinner turbine. The foam tip is 1/4 inch in diameter and nearly an inch long, providing excellent contact and cleaning action within the slightly smaller bore of 5mm spinner turbines.



Item No.	Description	Packed In Lots of
SB-5	5mm Spinner Brush	1

Fluoropolymer NMR Tube Liners

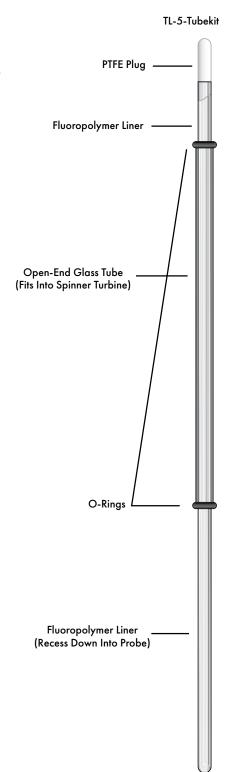
For NMR studies where chemical compounds such as hydrofluoric acid, ammonium bifluoride and concentrated hydroxide solutions are present. Our fluoropolymer tube liners have a thin-wall construction that minimizes filling-factor losses. Supplied with a PTFE plug closure.

Item No.	Tube Size	Volume at 50mm
TL-5-7	5mm	approx. 0.35ml
TL-10-7	10mm	approx. 2.00ml

Fluoropolymer Liner Tube Kits for 29Si and 11B

For Silicon and Boron NMR, we recommend the use of either TL-5-TUBEKIT for 5mm probes or TL-10-TUBEKIT for 10mm probes. Kit is designed for either Varian, Bruker, or JEOL spinners as a holding device for the fluoropolymer liner. Probe only "sees" fluoropolymer, allowing for excellent 29Si and 11B spectra.

Item No.	Contents
TL-5-TUBEKIT	two o-rings & one 5mm open-end tube
TL-10-TUBEKIT	two o-rings & one 10mm open-end tube



NORELL 3mm & 5mm NMR Tube Brushes

Designed For Manual Cleaning of 3mm OD X 7" Long Thin Wall NMR Tubes. This hand-held NMR tube brush can thoroughly clean and dislodge even stubborn contaminants from the inner surface of 3mm thin wall NMR tubes up to 7" long. The brush diameter of 1/8" fits tightly within the NMR tube, while the soft nylon bristles will not scratch or abrade the interior glass surface. The stem of the brush is ruggedly constructed from galvanized steel wire wound as a single spiral for secure retention of the bristles. The brush is 8" in overall length, formed with a wire loop handle at the end for easy gripping during use.



Item No.	Description	Packed In Lots of
NTB-3X8	NMR Tube Brush for 3mm Tubes - Nylon Bristle Brush with Loop Handle - Overall Length 8"	1
NTB-3X4	NMR Tube Brush for 3mm Tubes - Nylon Bristle Brush with Loop Handle - Overall Length $4^{\prime\prime}$	1
NTB-5X12	NMR Tube Brush for 5mm Tubes - Nylon Bristle Brush with Loop Handle - Overall Length 12"	1
NTB-10x12	NMR Tube Brush for 10mm Tubes - Nylon Bristle Brush with Loop Handle - Overall Length 12"	1

Redesigned Fluoropolymer NMR Tube Caps

Redesigned tapered fluoropolymer closure system that works together with our fire-polished tube ends, offering superior sealing and sample integrity, preventing sample loss even during temperature gradients.

Item No.	Description
TC-3-PTFE	3mm White Tube Cap
TC-4-PTFE	4mm White Tube Cap
TC-5-PTFE	5mm White Tube Cap
TC-10-PTFE	10mm White Tube Cap



5mm NMR Tube Carrier

Carrier can be clipped to your pocket. Provides safe transport of NMR samples.

Item No.	Color	Packed In Lots of
PTC-5-7B	Blue	1



NMR Tube Cleaner, 5 Position

Comprised of an all glass and fluoropolymer design, the U505 will clean five NMR tubes of the same, or various, lengths and diameters. Fluoropolymer adapter has five positions with flexible 1/8" fluoropolymer tubing supplied in 9" lengths that can be cut to desired height. The NMR tube is placed over the tubing and seats in the adapter, leaving a small space between the end of the fluoropolymer tubing and the inside bottom of the NMR tube. With the stopcock in the closed position, the reservoir is connected to a low vacuum source. Cleaning solvent is added into the adapter followed by air drying to complete the process in seconds. Flexible tubing and adapter design reduces breakage. Stopcock permits easy draining of solvent. Hose connection is 10mm at the largest serration.

Item No.	Description
U505	for 5mm - 10mm NMR tubes



72 Position NMR Tube Rack

This sturdy rack made from polypropylene has 3 decks to offer ultimate support for NMR tubes. The sides have carrying handles. Dimensions are 21 cm wide x 11 cm deep x 22 cm high.

Item No.	Description
TR500-3	for 5mm NMR tubes

TR500-3



Tube Washing Unit

Our NMR Sample Tube Washing Unit is made of borosilicate glass. It is a "must" for anyone confronted with the tedious task of cleaning NMR sample tubes. Wash, rinse and dry your NMR tubes - all in one single step!

Item No.	Description
U500	for 5mm NMR tubes





The Next Generation of NorLoc™ NMR Tube Caps In A Rich Palette Of Fresh, Vibrant Colors

Advance to the next level of sample security, personal safety and time savings. Combine Norell NorLocTM II Security CapsTM with Norell Secure SeriesTM NMR tubes and experience the ultimate sample containment system.

The standard 5mm and 3mm NMR tube cap designs have existed for decades. Many users can attest to the significant flaws inherent in the traditional NMR tube caps, especially when faced with the chore of capping numerous sample tubes.

The NorLocTM II Security CapsTM feature an internal patent pending design improvement that not only addresses many of the flaws in the traditional NMR tube caps, but the superior design of the NorLocTM II Security Cap introduces many substantial improvements not found in any other NMR tube caps.

The NorLocTM II Security CapTM can be applied much more easily and quickly, thereby increasing personal safety and saving valuable time. It incorporates an advanced dual seal design, conferring superior sealing and holding capabilities, especially when combined with a Secure SeriesTM or other Norell NMR tube having the Security BandTM which interlocks with the NorLocTM II Security CapTM.

This interlocking capability results in superior retention of the cap to the NMR tube, forming a "vaulted seal" that not only increases the barrier capability when used with any NMR tube, but the locking interaction prevents the occurrence of NMR tube and cap separation, safeguarding precious or critical samples, even during refrigerated cold storage, variable temperature cycling or repeated cap removals and reapplications.

The patent pending design of the NorLoc™ II Security Cap™ includes an expanded entryway, or guide section, in the opening of the cap, to help align and start the placement of the cap on the NMR tube. Adjacent to this, a constriction within the cap forms a tight, effective seal against the wall of the NMR tube, followed by a second constriction that functions in a like manner to form a dual seal. Finally, the innermost region expands slightly in diameter, allowing the NMR tube to slip easily through to the end, creating a positive indication of proper placement and "lock", ensuring a "vaulted seal" every time.

In addition, the upper, straight edge of the patent pending marking or label area on Secure SeriesTM or other Norell NMR tubes functions as a clear visual indicator, defining the limit for full and complete closure with the NorLoc II Security CapTM.

When preparing dozens, or even hundreds, of samples for analysis, tube capping can consume a significant amount of time. The traditional cap must first be held at an angle to the NMR tube to start placement of the cap, and then must be stretched and twisted onto the tube. This becomes a tedious exercise after capping a few dozen tubes, and often results in caps that are tilted and misshapen afterwards, promoting poor seals and split caps. This process also creates significant mechanical stress in the glass NMR tube, and can frequently lead to broken tubes, spilled sample and worse, including cuts or other injuries.

With the NorLoc™ II Security Cap™ however, the NMR tube easily enters the expanded guide section, and thereafter becomes self-aligning, allowing the cap to be simply pushed straight onto the tube. This method takes advantage of the compressive strength of glass, while minimizing the common causes of glass fracture from radial and torsional stresses induced in the glass from stretching and twisting traditional caps onto the NMR tube at an angle.

Proper, trouble-free closure of NMR tubes is ensured by the combination of NorLocTM II Security CapsTM with Secure Series™ or other Norell NMR tubes, creating a "vaulted seal" that resists tube and cap separation even with troublesome NMR solvents such as chloroform-d, providing precise, uniform cap positioning and seal integrity, safeguarding critical and precious samples against losses caused by evaporation, contamination or degradation due to atmospheric exposure.



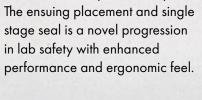
The NORELL® NorLoc™ Generation II Security Cap™ Includes:


- An internal Patent Pending Security SealTM that provides superior hermetic sealing capability on all 5mm and 3mm NMR tubes.
- The NorLoc II Security Cap™ requires much less force to place on or remove from an NMR tube, thereby greatly advancing the level of safety when capping NMR tubes.
- When combined with a Secure SeriesTM or other Norell NMR tube, the Security BandTM and Security SealTM interlock to form a positive physical restraint system, preventing tube and cap separation, especially with troublesome NMR solvents such as chloroform-d.

STAGE I

For all Bruker / Agilent-Varian / Jeol spinner turbine based NMR Spectrometers

Our dual purpose proprietary security band allows safe, reliable and secure placement of the NorLoc II cap. Simply align the specially enlarged cap opening with the NMR tube and lightly push the cap to the natural stop created by the security band.






STAGE II

For Bruker Sample Jet Systems

For Bruker Sample Jet use, simply apply additional pressure on the NorLoc II cap to engage the cap's locking mechanism onto the tube's security band. You will know that the cap is properly engaged when the bottom of the cap touches our exterior tube marking area. Our dual stage mechanism provides superior

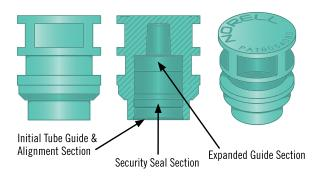
hermetic sealing and the interlock forms a positive physical restraint system preventing tube and cap separation especially with troublesome NMR solvents such as chloroform-d.

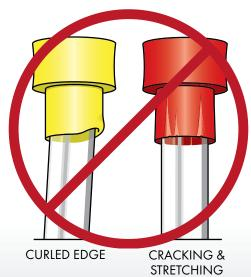


Sample Tubes.

NOPLOC[®] Generation II Series... **Ingenuity, Precision, Proven Results**

Patented Design with Superior **Holding & Sealing Capabilities**





					NORLC	DC2-3-RP	Red	Рорру	3mm	100, 50	00, 1000
					NORLC	OC2-3-OT	Orange	Tangerine	3mm	100, 50	00, 1000
CUR	LED EDGE	CRA	CKING &		NORLC	DC2-3-PS	Pink	Sorbet	3mm	100, 50	00, 1000
		STR	etching		NORLC	DC2-3-GE	Gree	n Envy	3mm	100, 50	00, 1000
					NORLC	DC2-3-BR	Blue	Royal	3mm	100, 50	00, 1000
Now i	n 12 Vi	brant C	olors!								
PURPLE ACAI	GLACIER WHITE	BLACK ONYX	MINT JULEP	LEMON YELLOW	BLUE HARBOR	SEA GLASS	RED POPPY	ORANGE TANGERINE	INK RBET	GREEN ENVY	BLUE ROYAL
			7						7	18	
-			7			-			-		
22,800	38 300	33500	HI WA	35 68	SSHITP	3331000	35 600	33,400	>> 400	33.400	35 1000
KOLURIN	KOLURE	Ketarri	COURT	CURR	etura is	SERIE MANAGEMENT	GENERAL	OTHER	CONTRACTOR	ARIEN DE	GERRE
18	H	湯	馬	E E	房	li li	湯	16		E	景

NORLOC2-5-PA NORLOC2-5-GW NORLOC2-5-BO NORLOC2-5-MJ	Purple Acai Glacier White Black Onyx Mint Julep	5mm 5mm 5mm	Available in Lots of 100, 500, 1000 100, 500, 1000
NORLOC2-5-GW NORLOC2-5-BO	Glacier White Black Onyx	5mm	· · ·
NORLOC2-5-BO	Black Onyx		100, 500, 1000
	,	5mm	
NORLOC2-5-MJ	Mint Julep	Jillii	100, 500, 1000
		5mm	100, 500, 1000
NORLOC2-5-LY	Lemon Yellow	5mm	100, 500, 1000
NORLOC2-5-BH	Blue Harbor	5mm	100, 500, 1000
NORLOC2-5-SG	Sea Glass	5mm	100, 500, 1000
NORLOC2-5-RP	Red Poppy	5mm	100, 500, 1000
NORLOC2-5-OT O	range Tangerine	5mm	100, 500, 1000
NORLOC2-5-PS	Pink Sorbet	5mm	100, 500, 1000
NORLOC2-5-GE	Green Envy	5mm	100, 500, 1000
NORLOC2-5-BR	Blue Royal	5mm	100, 500, 1000
NORLOC2-3-PA	Purple Acai	3mm	100, 500, 1000
NORLOC2-3-GW	Glacier White	3mm	100, 500, 1000
NORLOC2-3-BO	Black Onyx	3mm	100, 500, 1000
NORLOC2-3-MJ	Mint Julep	3mm	100, 500, 1000
NORLOC2-3-LY	Lemon Yellow	3mm	100, 500, 1000
NORLOC2-3-BH	Blue Harbor	3mm	100, 500, 1000
NORLOC2-3-SG	Sea Glass	3mm	100, 500, 1000
NORLOC2-3-RP	Red Poppy	3mm	100, 500, 1000
NORLOC2-3-OT O	range Tangerine	3mm	100, 500, 1000
NORLOC2-3-PS	Pink Sorbet	3mm	100, 500, 1000
NORLOC2-3-GE	Green Envy	3mm	100, 500, 1000
NORLOC2-3-BR	Blue Royal	3mm	100, 500, 1000

Economy NMR Tube Caps

MORE Cap colors FOR BETTER SOLVENT LABELING CAPABILITIES

Our economy NMR tube caps are now available in 12 different colors for better solvent labeling capabilities. We are happy to present these caps to you in order to make your experiments easier and more efficient. TC-5-EVA is available in the following colors: Assorted (AS), Sky (S), Red (R), Pink (PK), Aqua (A), Fuchsia (F), Green (G), Blue (B), Yellow (Y), Purple (P), Orange (O), White (W), Black (BK). When placing an order, simply add a hyphen and the corresponding lot amount.



Item No	Description	Material	Color
TC-3-LPE-R	3mm Tube Cap	Low Density Polyethylene	RED
TC-4-EVA-Y	4mm Tube Cap	Ethylene-Vinyl Acetate	YELLOW
TC-4.25-EVA-Y	4.25mm Tube Cap	Ethylene-Vinyl Acetate	YELLOW
TC-5-EVA-AS	5mm Tube Cap	Ethylene-Vinyl Acetate	ASSORTED
TC-5-EVA-S	5mm Tube Cap	Ethylene-Vinyl Acetate	SKY
TC-5-EVA-PK	5mm Tube Cap	Ethylene-Vinyl Acetate	PINK
TC-5-EVA-A	5mm Tube Cap	Ethylene-Vinyl Acetate	AQUA
TC-5-EVA-F	5mm Tube Cap	Ethylene-Vinyl Acetate	FUCHSIA
TC-5-EVA-R	5mm Tube Cap	Ethylene-Vinyl Acetate	RED
TC-5-EVA-G	5mm Tube Cap	Ethylene-Vinyl Acetate	GREEN
TC-5-EVA-B	5mm Tube Cap	Ethylene-Vinyl Acetate	BLUE
TC-5-EVA-Y	5mm Tube Cap	Ethylene-Vinyl Acetate	YELLOW
TC-5-EVA-P	5mm Tube Cap	Ethylene-Vinyl Acetate	PURPLE
TC-5-EVA-O	5mm Tube Cap	Ethylene-Vinyl Acetate	ORANGE
TC-5-EVA-W	5mm Tube Cap	Ethylene-Vinyl Acetate	WHITE
TC-5-EVA-BK	5mm Tube Cap	Ethylene-Vinyl Acetate	BLACK
TC-10-LPE-R	10mm Tube Cap	Low Density Polyethylene	RED
TC-10-LPE-B	10mm Tube Cap	Low Density Polyethylene	BLUE
TC-10-LPE-G	10mm Tube Cap	Low Density Polyethylene	GREEN
TC-10-LPE-Y	10mm Tube Cap	Low Density Polyethylene	YELLOW



PTFE Syringe Tubing

These 12" lengths of PTFE syringe tubing offer an excellent means to access the bottom of small inner diameter NMR tubes, allowing void-free filling with viscous solvents such as DMSO- d6 or deuterium oxide.

Likewise, this syringe tubing permits easy retrieval of sample solutions from small diameter NMR tubes, or through the narrow orifice of valved NMR tubes, for example.

The flexible, totally inert and chemically resistant PTFE tubing is supplied with a female Luer-lock hub on one end and a raw cut on the opposite end. The tubing can easily be cut and shortened to any desired length.

The Luer-lock hub fits the syringes on page 61, or any other syringes having a male Luer taper connection, whether of the locking type or slip-tip type.

The Luer-lock hub, made from Kel-F® (also known as PCTFE, or polychlorotrifluoroethylene), has excellent chemical resistance, mechanical strength and deformation resistance.

The PTFE and Kel-F[®] materials of construction are virtually impervious to all common solvents, making the assembled syringe tubes washable and reusable many times over.

In the table below, several different gauge diameters of PTFE tubing are presented, allowing use with all Norell NMR tubes except 1 mm O.D. The individual sizes may be purchased separately, or as a kit containing one of each size. Please note that, upon request, other gauge sizes from 30 to 7 are available, as well as custom lengths having a female hub on one end only or on both ends.

PTFE Syringe Tubing, 12 Inches Long, Kel-F® Female Luer-lock Hub on One End

Item No.	Recommended Minimum	Tubing Size	Nomin	al O.D.	Nominal I.D.	
	Size NMR Tube	(Gauge Number)	inch	mm	inch	mm
NDL-PTFE-28X12	1.5mm O.D. thin wall tubes	28	0.033	0.84	0.015	0.38
NDL-PTFE-24X12	1.7mm O.D. thin wall tubes	24	0.040	1.02	0.022	0.56
NDL-PTFE-22X12	2.0mm O.D. thin wall tubes	22	0.046	1.17	0.028	0.71
NDL-PTFE-17X12	2.5mm O.D. thin wall tubes, High Pressure Valved tubes	17	0.071	1.80	0.047	1.19
NDL-PTFE-16X12	3.0mm O.D. thin wall tubes, 5.0mm O.D. heavy wall tubes	16	0.077	1.96	0.053	1.35
NDL-PTFE-12X12	5.0 and 4.0mm O.D. thin wall, 5.0mm O.D. medium wall, all larger size tubes	12	0.109	2.77	0.085	2.16
NDL-PTFE-KITX 12 (contains one each of the above items)	Suitable for all above sizes (except 1.0 mm O.D.)	One each of the above sizes	As per above	As per above	As per above	As per above

Standard 3.5ml & Semi-Micro 1.5ml Cuvettes for UV-Visible Optical Spectroscopy

Two sizes are available; 3.5ml (standard) and 1.5ml (semi-micro). All cuvettes have a 10mm path length and are 45mm high. Internal width of the semi-micro size is 4mm. We also have cuvette caps made from polyethylene which are easy to insert and remove. The caps seal liquid tight, suitable for mixing and storage. Sold in lots of 500. Call for other custom sizes.

Item No.	Size	Packed In Lots of
NI9007	3.5ml	500
NI9008	1.5ml	500
NI9010	cap for cuvette	500



Fluoropolymer FEP Multi-Channel™ Distillation Column Packing

This unique, lightweight, efficient distillation column packing was developed in our chemical R&D laboratories in the process of separation of H2O from D2O (heavy water) by distillation. Being chemically inert, with large contact surface area, it proved to be an excellent distillation column packing in the process of upgrading and separation by distillation of our deuterated solvents. We have determined the HETP (Height Equivalent to a Theoretical Plate) to be approximately 14.2 cm when using a standard test solution in a carefully controlled experimental apparatus, and we estimate that 100g of 5mm o.d. individual Multi-Channel™ units consists of 880 pieces, occupies 200 cm³ in volume and offers about 2720 cm² in total surface area.

Item No.	Weight	Approx. Volume	Size	Approx. Pieces Per Pack	Surface Area
MCD-5	250g	500cm ³	5mm	2200	6800cm ²
MCD-8	250g	500cm ³	8mm	876	6800cm ²





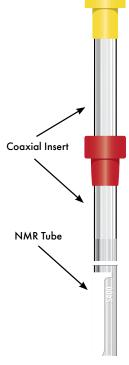
Coaxial Inserts for NMR Sample Tubes

(5mm & 10mm) for external lock & reference solvents. Precision inner cell for use with 5mm & 10mm thin wall NMR tubes. Available for Bruker & Varian spectrometers.

Item No.	Tube	Probe	Stem O.D. (mm)	Stem Length (mm)	Stem Capacity (µl)	Sample Capacity
NI5CCI-B	5mm	Bruker	2	50	100	490µL
NI5CCI-V	5mm	Varian	2	60	120	590µL
NI10CCI-B*	10mm	Bruker	3	50	215	2.61 ml
NI10CCI-V*	10mm	Varian	3	60	260	3.14ml
NI5CCI-B-QTZ	5mm	Bruker	3	50	175	285µL
NI5CCI-V-QTZ	5mm	Varian	3	60	210	340µL

^{* 10}mm insert for Bruker & Varian includes our 1008-UP 7" NMR tube






Polypropylene Syringes

These syringes are latex free, contain no rubber, no silicone oil, or styrene. Manufactured only from laboratory grade polypropylene and polyethylene, a positive safety stop is incorporated to prevent accidental spills. Packed in lots of 100.

Item No.	Description	Packed In Lots of
SR100	1 ml with 0.01 ml graduations	100
SR300	3ml with 0.1 ml graduations	100
SR500	5ml with 0.5ml graduations	100
SR1000	10ml with 0.5ml graduations	100
NDL22	hypodermic needle for use with disposable syringes (stainless steel, translucent hub 22 guage x 1")	100



5mm & 10mm NMR Tube Septa

These precision molded natural rubber septa for 5mm and 10mm NMR sample tubes seal against both the inner and outer surfaces of standard, thin wall NMR tubes, providing the ultimate protection for sensitive or reactive samples, isolating them from contact with air, moisture and other ambient contaminants.

This dual seal septum likewise protects personnel against exposure to samples that may pose health or safety hazards, while still allowing easy access through the septum, using a syringe, to add, transfer or retrieve samples from the NMR tube.

The septa are molded from one certified raw material formulation, ensuring consistency in all sizes, from one lot to another. This soft, resilient natural rubber compound pushes easily onto NMR tubes and ampules, without breaking or cracking fragile, thin wall tubes.

The soft rubber material of the septum tolerates multiple penetrations without losing sealing capability, especially if successive penetrations are made at the same spot using a sharp, noncoring point needle.

Septa should be stored in a sealed plastic bag, away from sunlight, to inhibit "blooming", a process producing a harmless, whitish film or powder on the surface of natural rubber. Surface bloom does not affect performance, and can be removed by wiping or washing.

Item No.	Color	Packed In Lots of
SEPTA-5-W	White	100
SEPTA-5-R	Red	100
SEPTA-10-W	White	100
SEPTA-10-R	Red	100





Septum

Bruker MATCH™ System Tube Rack

Designed by Bruker BiospinTM, offers convenient and secure bench top placement of MATCHTM NMR tubes, tube holders, and Bruker spinner turbines. Can hold up to 10 of each in rack.





Permanent Ink Ultra Fine Point Markers

Use this high quality, permanent ink, ultra fine point marker to clearly mark & organize all of your NMR Tube samples.

Item No.

MARKER-RED, MARKER-BLUE, or MARKER-BLACK



Silicone Rubber Stoppers for NMR Sample Tubes

These stoppers can provide a solution for those difficult situations when a standard tube cap cannot be used, as, for instance, when space is a limiting factor. This problem occurs most often in solid state NMR work, when unique, compact or experimental probe designs may be encountered. The stoppers seal within the inner surface of the sample tube, and therefore do not extend beyond the outer periphery of the sample tube as does a standard tube cap.

They are made of a soft, resilient silicone rubber that forms a very effective seal without applying excessive force to the glass sample tube, thereby minimizing tube breakage. If desired, the stoppers can be easily trimmed to length with a knife blade or scissors. Being made from silicone rubber, they have a high degree of inertness, solvent resistance and high temperature capability (up to 200°C).

Item No.	Description	Color	Packed in Lots of
TS-1.5-3-SR	Will fit our thin wall tubes having an O.D. of 1.5mm to 3mm. (1.2mm to 2.4mm I.D.)	clear translucent	50
TS-2.5-3-SR	Will fit our thin wall tubes having an O.D. of 2.5mm to 3mm. (2.1 mm to 2.4mm I.D)	light green	50
TS-4-SR	Will fit our thin wall tubes having an O.D. of 4mm. (3.2mm I.D.)	pink	50
TS-4-5-SR	Will fit our thin wall tubes having an O.D. of 4mm to 5mm. (3.2mm to 4.2mm I.D)	black	50
TS-10-SR	Will fit our thin wall 10mm O.D. tube. (8mm to 11.5mm I.D.)	clear translucent	10



A Simple Maintenance Procedure for NMR Spinner Turbines

Virtually all NMR spinner turbines rely on o-rings to hold the NMR sample tube securely in place.

Depending on the design, most spinner turbines employ one or two o-rings for this purpose. The o-rings, made from an elastomer or rubber material, allow the spinner turbine to hold the sample tube reliably even when small size differences occur between the spinner turbine and sample tube.

These differences in size will arise when the spinner turbine/sample tube combination is exposed to temperatures above or below ambient. A smaller amount of deviation from the ideal match of the spinner turbine and sample tube sizes can also arise from variations in the manufacturing process of both the spinner turbines and sample tubes.

The o-rings, however, can weaken or stretch and become less resilient with age and use. Because the inside diameter of the spinner turbine must, of necessity, be larger than the diameter of the sample tube, as explained above, weakened or worn o-rings can allow the sample tube to slip through the spinner turbine, and should therefore be replaced with new ones.

The two most commonly used o-ring materials for spinner turbines are silicone rubber (usually a red or orange color) and fluoroelastomer (usually black, but sometimes a brown color). These materials possess

excellent chemical and temperature resistance, but do not have the best mechanical qualities such as abrasion, tear and fatigue resistance. As such, they can weaken, and if it becomes apparent that sample tubes seem to slip into the spinner turbine more easily than usual, it is advisable to replace the O-rings.

Many factors can influence the life expectancy of the o-rings, such as frequency of use, environmental conditions (heat, humidity, corrosive atmospheres) and exposure to common NMR solvents. Storing spinner turbines with sample tubes inserted into them for extended periods of time can also cause premature weakening of the o-rings.

Therefore, to avoid any unexpected problems, a preventive maintenance program for the spinner turbines can be instituted. As a general rule, o-rings should be replaced once yearly, but individual experience may dictate shorter or longer change intervals.

During the process of replacing o-rings, the inside bore of the spinner turbines should also be cleaned thoroughly to remove any surface film or contamination resulting from hand contact, spilled sample, etc. especially at the points where the o-rings compress the spinner turbine into contact with the sample tube.

A slight amount of a tacky or adhesive-like contaminant at these contact points can cause a

A Simple Maintenance Procedure for NMR Spinner Turbines

"stick-slip" condition, in which the sample tube resists insertion into the spinner turbine. Applying more force to overcome this resistance can cause the sample tube to suddenly or unexpectedly slip into the spinner. This can result in broken sample tubes and injuries.

At the other extreme, a contaminant with lubricating qualities, if present on the contact points of the spinner, can cause the sample tube to shift position or slide downward in the spinner turbine, especially during handling or transferring into or out of the magnet.

The cleaning procedure should be performed at least as often as the o-ring replacement, but a monthly procedure is recommended.

Replacing the o-rings on most spinner turbines is very easy and straightforward. For some designs, the worn o-ring is simply pried or rolled off from the end of the spinner turbine. The replacement o-ring, of the correct size, is then easily pushed or rolled onto the spinner turbine until it snaps into the grooved recess (if present) on the end of the spinner turbine.

The o-rings on other designs of spinner turbines are positioned inside the bore, near the end, of the spinner turbine, where they contact and grip the surface of the sample tube itself. These o-rings are also easily replaced, requiring only the use of a small pointed tool such as a small jewelers' screwdriver,

toothpick, precision tweezers, etc., to pry or pull the worn o-ring from the recessed groove of the spinner turbine. The replacement o-ring, of correct size, can be inserted by folding or squashing the o-ring until part of it can be inserted into the groove. At this point the remainder can be pushed in, a portion at a time, using a small, round, blunt tool with no sharp edges, such as a piece of plastic, glass or metal rod.

The cleaning procedure for all spinner turbines is very simple and easy. As explained above, it is particularly important to clean the inside bore of the spinner turbine near the o-rings, at the points where the spinner turbine contacts and grips the outer surface of the sample tube, but all other surfaces, inside and out, should be cleaned as well.

NOTICE: THE FOLLOWING PROCEDURE SHOULD

BE PERFORMED IN A LABORATORY

FUME HOOD WHILE WEARING APPROPRIATE

PERSONAL PROTECTION EQUIPMENT

INCLUDING SOLVENT RESISTANT GLOVES AND

ADEQUATE EYE PROTECTION,

SUCH AS LABORATORY SAFETY GOGGLES!

The inside bore of the spinner turbine can be cleaned using a swab mounted on a handle long enough to reach through the inside of the spinner turbine. The swab should be moistened with isopropanol, and all inside surfaces of the spinner turbine can then be easily reached and wiped clean.

Continued Pg. 66

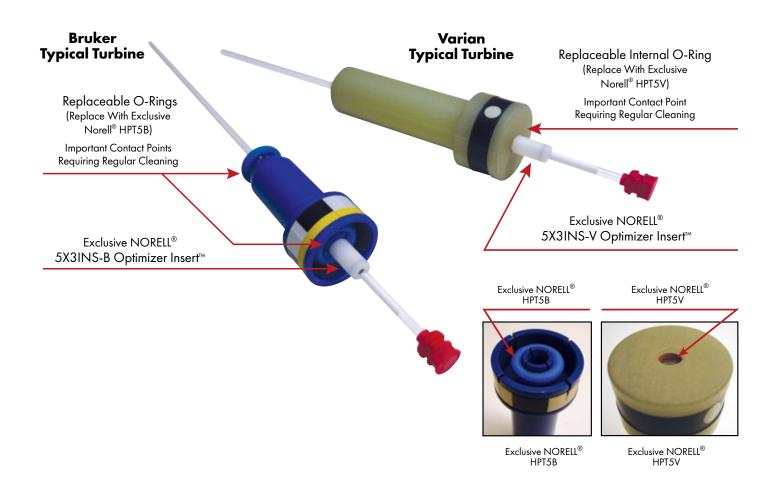


A Simple Maintenance Procedure for NMR Spinner Turbines

Isopropanol is an excellent solvent for removal of most contaminants, is safe for spinner turbine materials, and is relatively nontoxic. Methanol can also be used as a cleaning solvent. It is an excellent solvent, is safe for use on spinner turbines, but it has a higher level of toxicity than isopropanol.

A lint-free or fiber-free swab is recommended, such as polyurethane foam, polyester fiber or microfiber, mounted on a polypropylene or other plastic handle. These swabs will not leave any fibers or lint inside of the spinner turbine, but must be used only with isopropanol or methanol, as other solvents can soften or dissolve the swab material and leave a residue inside of the spinner turbine.

Cotton swabs mounted on wooden handles can be used, but they may release cotton or wood fibers that may become lodged inside of the spinner turbine. Cotton and wood, however, are impervious to almost all common solvents likely to be found in a laboratory.



Index

3mm		Ceramic Turbines, 3mm & 5mm NMR Tubes fo	or10, 11
3mm Secure Series™	6, 7	Closures for Open Port Caps	18, 19
3mm Select Series TM	9	Coaxial Inserts for NMR Tubes	61
3mm NMR Tubes for Ceramic Turbine	s10, 11	Column Packing	60
		Constricted NMR Tubes	34
5mm		Cuvettes	60
5mm NMR Tube Carriers	52		
5mm NMR Tube Septa	62	E	
5mm NMR Tubes for Ceramic Turbine	s10, 11	pH Electrodes & Cables for NMR Tubes	46
5mm Secure Series TM	4, 5, 6, 7	Extreme Series for High Pressure28, 2	9, 30, 31
5mm Select Series TM	8		
5mm Standard Series TM	12, 13	F	
		Fluoropolymer Column Packing	60
10mm		Fluoropolymer NMR Tube Liners	51
10mm NMR Tube Septa	62	Fluoropolymer Liner Tube Kits	51
10mm Select Series TM	8	Fluoropolymer NMR Tube Caps	52
10mm Standard Series TM	14, 15	Fluoropolymer FEP Tubing	42, 43
		Fluoropolymer FEP Thin Wall Trans. Tubing	38
A		Fluoropolymer PFA Tubing	44, 45
Amberized NMR Tubes	34	Fluoropolymer PTFE Tubing	39
		Fluoropolymer PVDF Tubing	40, 41
В			
Bruker MATCH™ NMR Tube Rack	62	Н	
Bruker MATCH™ NMR Tubes & Tube Co	aps36	Heavy Wall NMR Tubes	35
Bruker MATCH TM Tube Caps	37	Heavy Wall Sample Vault™ NMR Tubes	s16, 17
Bruker Microbore Tubes	33	High-Throughput NMR Tubes	33
Brushes (Spinner)	50		
Brushes (for 3mm & 5mm NMR Tubes	<u></u> 51	M	
		Markers (Permanent)	63
C		Medium Wall NMR Tubes	35
Caps (for NMR tubes)4, 16, 17, 18, 1	9, 32, 36, 37, 52, 58	Medium Wall Sample Vault™ NMR Tub	es16, 17
Caps (NorLoc TM)	.4, 54, 55, 56, 57	Microbore Tubes (Bruker)	
Caps (Sample Vault TM)	16, 17, 18, 19		



Index

N	
NorLoc [™] Caps, 5mm & 3mm4, 54, 5	55, 56, 57
0	
Optimizer Inserts TM for 5mm Turbines	48, 49
P	
	47
Pasteur Pipettes	
Permanent Markers	
pH Electrodes & Cables for NMR Tubes	46
Polypropylene Syringes	61
PTFE Syringe Tubing	59
Q	
Quartz EPR Tubes	
Quartz NMR Tubes	20, 21
S	
Sample Vault TM NMR Tubes & Caps	16, 17, 18
Sample Vault™ NMR Sample Tube Rack	19
Screw-Cap NMR Tubes	32
Secure Series TM	4, 5, 6, 7
Select Series™ (3mm, 5mm, Tubes for	
Ceramic Turbines)	8, 9, 10, 11
Septa (for 5mm & 10mm NMR tubes)	62
Silicone Rubber Stoppers	63
Spinner Brushes	50
Spinner Turbine Maintenance	64, 65, 66, 67
Standard Series™ (5mm, 10mm)	12, 13, 14, 15
Suprasil® Quartz NMR & EPR Tubes	20, 21
Syringes (Polypropylene)	61
Syringe Tubing (PTFE)	59

I	
Thin-Wall Transparent Fluoropolymer FEP Tubing	38
Toroids	<u>.</u> 50
Tube Caps4, 16, 17, 18, 19, 32, 36, 37, 52, 54, 55, 56, 57, 58	
Tube Brushes (Norell 3mm & 5mm NMR)	.52
Tube Carriers (for 5mm NMR Tubes)	<u>.</u> 52
Tube Cleaner (5 Position)	.53
Tube Rack (Sample Vault TM by Norell®)	19
Tube Rack (Bruker MATCH TM)	62
Tube Rack (72 Position)	.53
Tube Washing Unit	53
V	
Valved NMR Tubes for Reduced Pressure	.22, 23
Valved NMR Tubes for Intermediate Pressure24, 25	, 26, 27

Valved NMR Tubes for High Pressure_____28, 29, 30, 31

Notes		

IMAGINATION – INNOVATION – RESULTS... ...IN SCIENCE AND IN BUSINESS



Imagination • Innovation • Results
In Science & in BusinessTM

Introducing Sample Vault™ for Bruker SampleJet



96 position tube rack manufactured from laboratory engineered high strength & high modulus biopolymer. See page 19 for more information.

GPE SCIENTIFIC LIMITED

Greaves Way Industrial Estate
Stanbridge Road, Leighton Buzzard
Bedfordshire, LU7 4UB, England

Phone +44 (0) 1525 382277

Fax +44 (0) 1525 382263

Email sales@gpescientific.co.uk

Website www.gpescientific.co.uk

